

Is Now Part of



# **ON Semiconductor**®

To learn more about ON Semiconductor, please visit our website at <u>www.onsemi.com</u>

ON Semiconductor and the ON Semiconductor logo are trademarks of Semiconductor Components Industries, LLC dba ON Semiconductor or its subsidiaries in the United States and/or other countries. ON Semiconductor owns the rights to a number of patents, trademarks, copyrights, trade secrets, and other intellectual property. A listing of ON Semiconductor's product/patent coverage may be accessed at www.onsemi.com/site/pdf/Patent-Marking.pdf. ON Semiconductor reserves the right to make changes without further notice to any products herein. ON Semiconductor makes no warranty, representation or guarantee regarding the suitability of its products for any particular purpose, nor does ON Semiconductor assume any liability arising out of the application or use of any product or circuit, and specifically disclaims any and all liability, including without limitation special, consequential or incidental damages. Buyer is responsible for its products and applications using ON Semiconductor dates sheds, regardless of any support or applications information provided by ON Semiconductor. "Typical" parameters which may be provided in ON Semiconductor dates sheds and/or specifications can and do vary in different applications and actual performance may vary over time. All operating parameters, including "Typicals" must be validated for each customer application by customer's technical experts. ON Semiconductor does not convey any license under its patent rights of others. ON Semiconductor products are not designed, intended, or authorized for use on similar classification in a foreign jurisdiction or any devices intended for implantation in the human body. Should Buyer purchase or use ON Semiconductor and its officers, employees, subsidiaries, affliates, and distributors harmless against all claims, costs, damages, and expenses, and reasonable attorney fees arising out or i, directly or indirectly, any lange of the applicatio customer's to unauthorized use, even if such claim alleges that ON Semiconductor was negligent regarding the

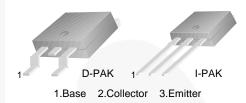
March 2014



# MJD47 / MJD50 NPN Epitaxial Silicon Transistor

## Features

- High-Voltage and High-Reliability
- D-PAK for Surface-Mount Applications
- Lead-Formed for Surface Mount Application (No Suffix)
- Straight Lead (I-PAK, " I " Suffix)
- Electrically Similar to Popular TIP47 and TIP50



## **Ordering Information**

Part Number	Top Mark	Package	Packing Method
MJD47TF	MJD47	TO-252 3L (DPAK)	Tape and Reel
MJD50TF	MJD50	TO-252 3L (DPAK)	Tape and Reel

# Absolute Maximum Ratings

Stresses exceeding the absolute maximum ratings may damage the device. The device may not function or be operable above the recommended operating conditions and stressing the parts to these levels is not recommended. In addition, extended exposure to stresses above the recommended operating conditions may affect device reliability. The absolute maximum ratings are stress ratings only. Values are at  $T_c = 25^{\circ}C$  unless otherwise noted.

Symbol	Parameter	Value	Unit		
V <sub>CBO</sub>	Collector-Base Voltage	MJD47	350	V	
		MJD50	500	v	
V <sub>CEO</sub>	Collector-Emitter Voltage	MJD47	250	V	
		MJD50	400	V	
V <sub>EBO</sub>	Emitter-Base Voltage		5	V	
۱ <sub>C</sub>	Collector Current (DC)		1	A	
I <sub>CP</sub>	Collector Current (Pulse)		2	А	
Ι <sub>Β</sub>	Base Current		0.6	А	
ТJ	Junction Temperature		150	°C	
T <sub>STG</sub>	Storage Temperature Range		- 65 to 150	°C	

# **Thermal Characteristics**

Values are at  $T_C = 25^{\circ}C$  unless otherwise noted.

Symbol	Parameter	Value	Unit	
P.	Collector Dissipation ( $T_C = 25^{\circ}C$ )	15.0	W	
P <sub>C</sub>	Collector Dissipation ( $T_A = 25^{\circ}C$ )	1.56	vv	

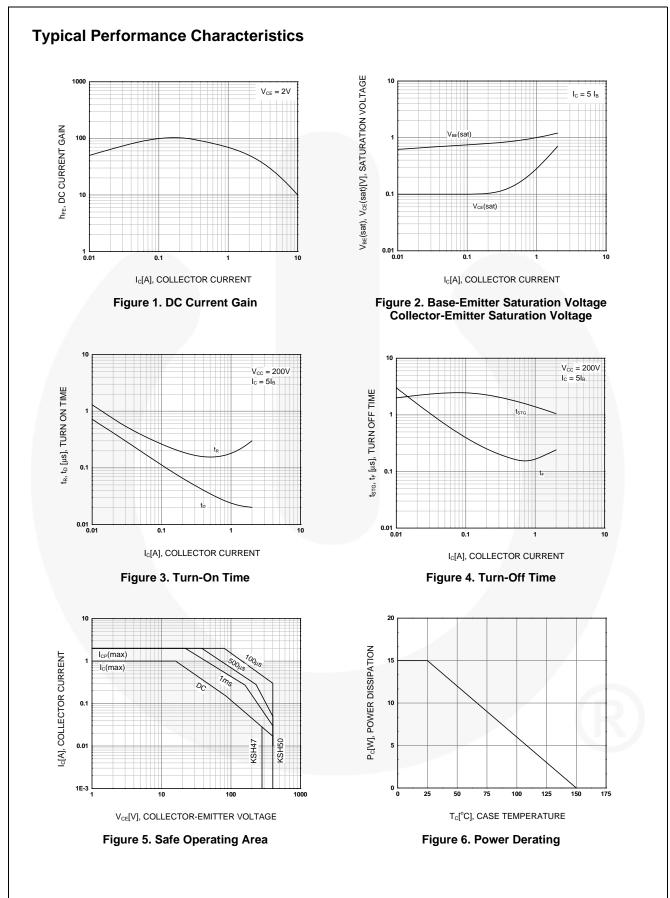
# **Electrical Characteristics**

Values are at  $T_C = 25^{\circ}C$  unless otherwise noted.

Symbol	Parameter		Conditions	Min.	Тур.	Max.	Unit
V <sub>CEO</sub> (sus)	Collector-Emitter Sustaining Voltage <sup>(1)</sup>	MJD47	$I_{\rm C} = 30  {\rm mA},  I_{\rm B} = 0$	250			V
		MJD50		400			
I <sub>CEO</sub>	Collector Cut-Off Current	MJD47	$V_{CE} = 150 \text{ V}, \text{ I}_{B} = 0$			0.2	mA
		MJD50	$V_{CE} = 300 \text{ V}, \text{ I}_{B} = 0$			0.2	ШA
ICES	Collector Cut-Off Current	MJD47	$V_{CE} = 350 \text{ V}, \text{ V}_{EB} = 0$			0.1	mA
		MJD50	$V_{CE} = 500 \text{ V}, \text{ V}_{EB} = 0$			0.1	
I <sub>EBO</sub>	Emitter Cut-Off Current		$V_{BE} = 5 V, I_{C} = 0$			1	mA
h <sub>FE</sub>	DC Current Gain <sup>(1)</sup>		$V_{CE} = 10 \text{ V}, \text{ I}_{C} = 0.3 \text{ A}$	30		150	
			$V_{CE} = 10 \text{ V}, I_{C} = 1 \text{ A}$	10			
V <sub>CE</sub> (sat)	Collector-Emitter Saturation Voltage <sup>(1)</sup>		$I_{\rm C} = 1 \text{ A}, I_{\rm B} = 0.2 \text{ A}$			1	V
V <sub>BE</sub> (on)	Base-Emitter On Voltage <sup>(1)</sup>		$V_{CE} = 10 \text{ V}, I_{C} = 1 \text{ A}$			1.5	V
f <sub>T</sub>	Current Gain Bandwidth Product		$V_{CE} = 10 \text{ V}, \text{ I}_{C} = 0.2 \text{ A}$	10			MHz

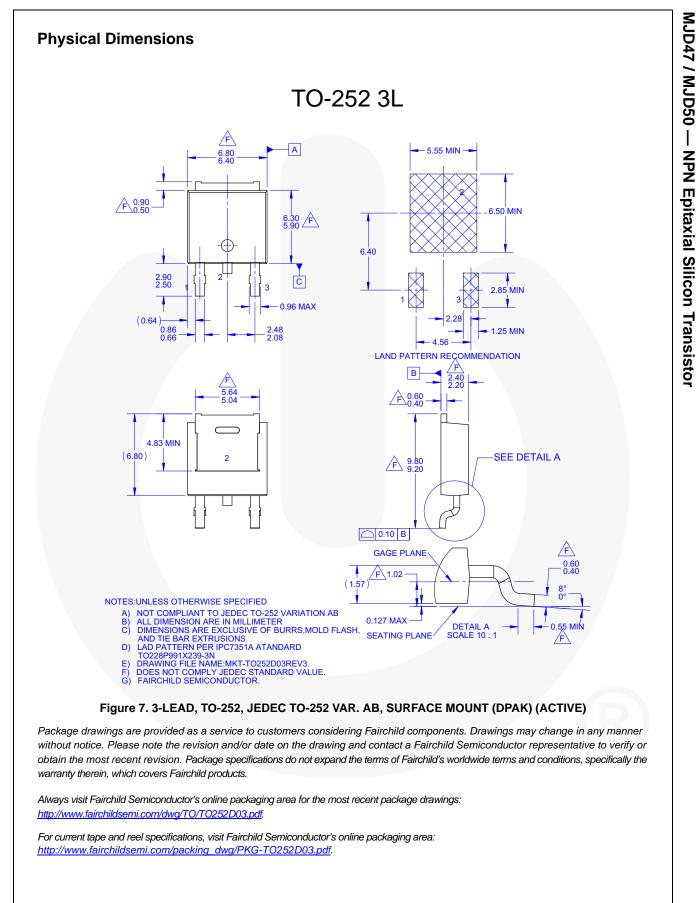
## Note:

1. Pulse test:  $pw \le 300 \ \mu s$ , duty cycle  $\le 2\%$ .



© 2001 Fairchild Semiconductor Corporation MJD47 / MJD50 Rev. 1.1.0

MJD47 / MJD50 — NPN Epitaxial Silicon Transistor





#### TRADEMARKS

The following includes registered and unregistered trademarks and service marks, owned by Fairchild Semiconductor and/or its global subsidiaries, and is not intended to be an exhaustive list of all such trademarks.

AccuPower™ AX-CAP®, BitSiC™ Build it Now™ CorePLUS™ CorePOWER™ CROSSVOLT™ CTL™ Current Transfer Logic™ DEUXPEED® Dual Cool™ EcoSPARK<sup>®</sup> EfficientMax™ ESBC™ ® F Fairchild®

Fairchild<sup>∞</sup> Fairchild Semiconductor<sup>®</sup> FACT Quiet Series<sup>™</sup> FACT<sup>®</sup> FAST<sup>®</sup> FastvCore<sup>™</sup> FETBench<sup>™</sup> FPS<sup>™</sup> FRFET® Global Power Resource<sup>s™</sup> GreenBridge™ Green FPS™ Green FPS™ e-Series™ Gmax™ GTO™ IntelliMAX™ **ISOPLANAR™** Making Small Speakers Sound Louder and Better™ MegaBuck™ MICROCOUPLER™ MicroFET™ MicroPak™ MicroPak2™ MillerDrive™ MotionMax™ mWSaver OptoHiT™ **OPTOLOGIC® OPTOPLANAR<sup>®</sup>** 

F-PFS™

PowerTrench<sup>®</sup> PowerXS<sup>T</sup> Programmable Active Droop™ **OFET** QS™ Quiet Series™ RapidConfigure™  $\bigcirc$ Saving our world, 1mW/W/kW at a time™ SignalWise™ SmartMax™ SMART START™ Solutions for Your Success™ SPM<sup>®</sup> STEALTH™ SuperFET® SuperSOT™-3 SuperSOT™-6 SuperSOT™-8 SupreMOS<sup>®</sup> SyncFET™ Sync-Lock™

TinyBuck<sup>®</sup> TinyCalc<sup>™</sup> TinyLogic<sup>®</sup> TINYOPTO<sup>™</sup> TinyPower<sup>™</sup> TinyPWM<sup>™</sup> TinyWire<sup>™</sup>

TriFault Detect™

TinyBoost<sup>®</sup>

## TRUECURRENT<sup>®</sup>\* µSerDes™ SerDes<sup>™</sup>

TranSiC™

UHC<sup>®</sup> Ultra FRFET™ UniFET™ VCX™ VisualMax™ VoltagePlus™ XS™ 仙童™

\* Trademarks of System General Corporation, used under license by Fairchild Semiconductor.

### DISCLAIMER

FAIRCHILD SEMICONDUCTOR RESERVES THE RIGHT TO MAKE CHANGES WITHOUT FURTHER NOTICE TO ANY PRODUCTS HEREIN TO IMPROVE RELIABILITY, FUNCTION, OR DESIGN. FAIRCHILD DOES NOT ASSUME ANY LIABILITY ARISING OUT OF THE APPLICATION OR USE OF ANY PRODUCT OR CIRCUIT DESCRIBED HEREIN; NEITHER DOES IT CONVEY ANY LICENSE UNDER ITS PATENT RIGHTS, NOR THE RIGHTS OF OTHERS. THESE SPECIFICATIONS DO NOT EXPAND THE TERMS OF FAIRCHILD'S WORLDWIDE TERMS AND CONDITIONS, SPECIFICALLY THE WARRANTY THEREIN, WHICH COVERS THESE PRODUCTS.

#### LIFE SUPPORT POLICY

FAIRCHILD'S PRODUCTS ARE NOT AUTHORIZED FOR USE AS CRITICAL COMPONENTS IN LIFE SUPPORT DEVICES OR SYSTEMS WITHOUT THE EXPRESS WRITTEN APPROVAL OF FAIRCHILD SEMICONDUCTOR CORPORATION.

#### As used herein:

- Life support devices or systems are devices or systems which, (a) are
  intended for surgical implant into the body or (b) support or sustain
  life, and (c) whose failure to perform when properly used in
  accordance with instructions for use provided in the labeling, can be
  reasonably expected to result in a significant injury of the user.
- A critical component in any component of a life support, device, or system whose failure to perform can be reasonably expected to cause the failure of the life support device or system, or to affect its safety or effectiveness.

### ANTI-COUNTERFEITING POLICY

Fairchild Semiconductor Corporation's Anti-Counterfeiting Policy. Fairchild's Anti-Counterfeiting Policy is also stated on our external website, www.fairchildsemi.com, under Sales Support.

Counterfeiting of semiconductor parts is a growing problem in the industry. All manufacturers of semiconductor products are experiencing counterfeiting of their parts. Customers who inadvertently purchase counterfeit parts experience many problems such as loss of brand reputation, substandard performance, failed applications, and increased cost of production and manufacturing delays. Fairchild is taking strong measures to protect ourselves and our customers from the proliferation of counterfeit parts. Fairchild strongly encourages customers to purchase Fairchild parts either directly from Fairchild or from Authorized Fairchild Distributors who are listed by country on our web page cited above. Products customers buy either from Fairchild directly or from Authorized Fairchild Distributors are genuine parts, have full traceability, meet Fairchild's quality standards for handling and storage and provide access to Fairchild's full range of up-to-date technical and product information. Fairchild and our Authorized Distributors will stand behind all warranties and will appropriately address any warranty issues that may arise. Fairchild will not provide any warranty coverage or other assistance for parts bought from Unauthorized Sources. Fairchild is committed to combat this global problem and encourage our customers to by buying direct or from authorized distributors.

### PRODUCT STATUS DEFINITIONS

## Definition of Terms

Datasheet Identification	Product Status	Definition
Advance Information	Formative / In Design	Datasheet contains the design specifications for product development. Specifications may change in any manner without notice.
Preliminary	First Production	Datasheet contains preliminary data; supplementary data will be published at a later date. Fairchild Semiconductor reserves the right to make changes at any time without notice to improve design.
No Identification Needed	Full Production	Datasheet contains final specifications. Fairchild Semiconductor reserves the right to make changes at any time without notice to improve the design.
Obsolete	Not In Production	Datasheet contains specifications on a product that is discontinued by Fairchild Semiconductor. The datasheet is for reference information only.
		Rev. 168

# **Mouser Electronics**

Authorized Distributor

Click to View Pricing, Inventory, Delivery & Lifecycle Information:

Fairchild Semiconductor: