3SK263

N-Channnel Dual Gate MOSFET 15V,30mA,PG=21dB,NF=1.1dB, CP4



Features

- · Enhancement type
- · Small noise figure
- · Small cross modulation

Specifications

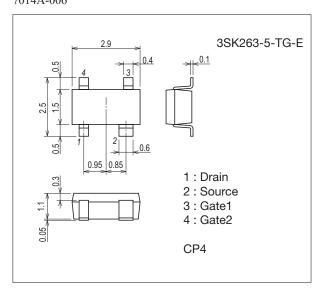
Absolute Maximum Ratings at Ta=25°C

Parameter	Symbol	Conditions	Ratings	Unit
Drain-to-Source Voltage	VDS		15	V
Gate1-to-Source Voltage	V _{G1S}		±8	V
Gate2-to-Source Voltage	V _{G2S}		±8	V
Drain Current	ID		30	mA
Allowable Power Dissipation	PD		200	mW
Channel Temperature	Tch		125	°C
Storage Temperature	Tstg		-55 to +125	°C

Stresses exceeding those listed in the Maximum Ratings table may damage the device. If any of these limits are exceeded, device functionality should not be assumed, damage may occur and reliability may be affected.

Package Dimensions

unit : mm (typ) 7014A-006



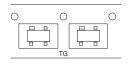
Product & Package Information

• Package : CP4

• JEITA, JEDEC : SC-61, SC-82AB, SOT-143, SOT-343

• Minimum Packing Quantity: 3,000 pcs./reel

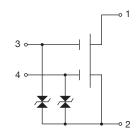
Packing Type: TG



Marking



Electrical Connection



Electrical Characteristics at Ta=25°C

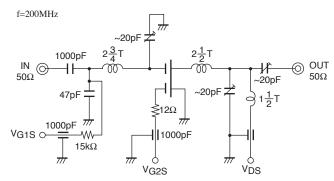
Parameter	Symbol	Conditions	Ratings			Unit
		Conditions	min	typ	max	Uilli
Drain-to-Source Voltage	V _{DS}	V _{G1S} =0V, V _{G2S} =0V, I _D =100μA	15			V
Gate1-to-Source Cutoff Voltage	VG1S(off)	V _{DS} =6V, V _{G2S} =4V, I _D =100μA	0	0.7	1.3	V
Gate2-to-Source Cutoff Voltage	V _{G2S} (off)	V _{DS} =6V, V _{G1S} =3V, I _D =100μA	0.1	0.9	1.6	V
Gate1-to-Source Leakage Current	IG1SS	V _{G1S} =±6V, V _{G2S} =V _{DS} =0V			±50	nA
Gate2-to-Source Leakage Current	IG2SS	V _{G2S} =±6V, V _{G1S} =V _{DS} =0V			<u>±</u> 50	nA
Zero-Gate Voltage Drain Current	IDSX	V _{DS} =6V, V _{G1S} =1.5V, V _{G2S} =4V	*5		*12	mA
Forward Transfer Admittance	yfs	V _{DS} =6V, I _D =10mA, V _{G2S} =4V, f=1kHz		14		mS
Input Capacitance	Ciss	\\\\\\\\\\\\\\\\\\\\\\\\\\\\\\\\\\\\\\		2.7		pF
Reverse Transfer Capacitance	Crss	V _{DS} =6V, f=1MHz, V _{G1S} =0V, V _{G2S} =4V		0.015	0.03	pF
Power Gain	PG	V _{DS} =6V, I _D =10mA, V _{G2S} =4V, f=200MHz 18 21			dB	
Noise Figure	NF	V _{DS} =6V, I _D =10mA, V _{G2S} =4V, f=200MHz		1.1	2.2	dB

 $^{^{\}star}$: The 3SK263 is classified by IDSX as follows : (unit : mA)

Rank	5
IDSX	5.0 to 12.0

Product parametric performance is indicated in the Electrical Characteristics for the listed test conditions, unless otherwise noted. Product performance may not be indicated by the Electrical Characteristics if operated under different conditions.

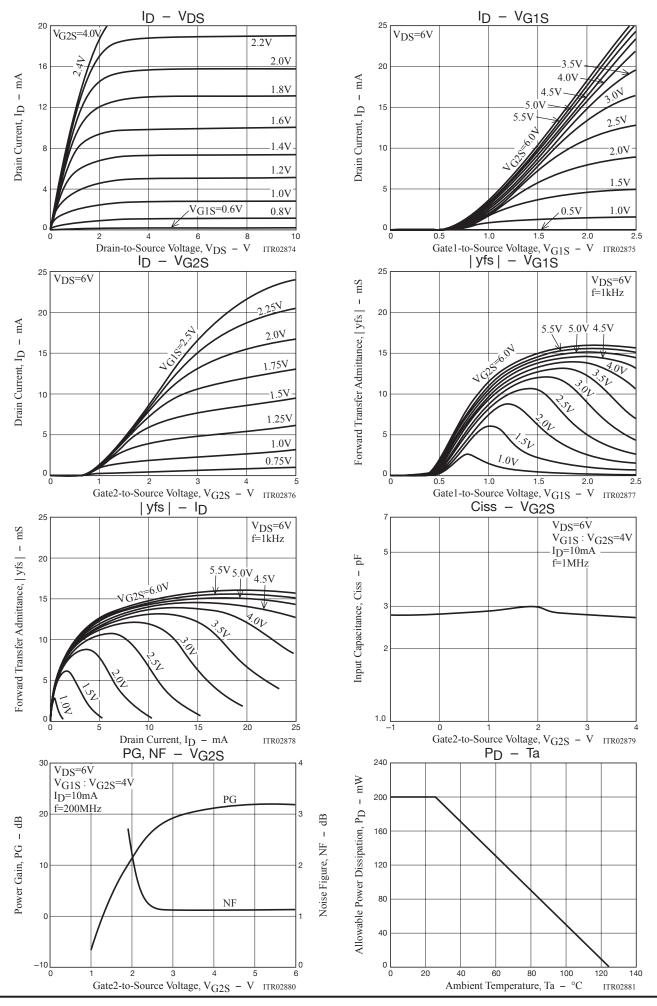
PG, NF Specified Test Circuit



L: 1mmØ enamel wire 10mmØ

Ordering Information

Device	Package	Shipping	memo	
3SK263-5-TG-E	CP4	3,000pcs./reel	Pb-Free	

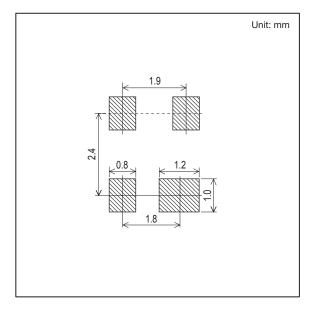


Outline Drawing

3SK263-5-TG-E

Mass (g) Unit 0.013 mm 2. 9±0. 15 0. 4+0.1 0. 5-0. 25 3 5±0.15 2, 5±0.2 0. 6^{+0. 1} 0. 5-0. 15 2 0.95 0.85 0.3±0.1 1. 1±0. 15 O. 1 S *1:Lot indication

Land Pattern Example



ON Semiconductor and the ON logo are registered trademarks of Semiconductor Components Industries, LLC (SCILLC). SCILLC owns the rights to a number of patents, trademarks, copyrights, trade secrets, and other intellectual property. A listing of SCILLC's product/patent coverage may be accessed at www.onsemi.com/site/pdf/Patent-Marking.pdf. SCILLC reserves the right to make changes without further notice to any products herein. SCILLC makes no warranty, representation or guarantee regarding the suitability of its products for any particular purpose, nor does SCILLC assume any liability arising out of the application or use of any product or circuit, and specifically disclaims any and all liability, including without limitation special, consequential or incidental damages. "Typical" parameters which may be provided in SCILLC data sheets and/or specifications can and do vary in different applications and actual performance may vary over time. All operating parameters, including "Typicals" must be validated for each customer application by customer's technical experts. SCILLC does not convey any license under its patent rights nor the rights of others. SCILLC products are not designed, intended, or authorized for use as components in systems intended for surgical implant into the body, or other applications intended to support or sustain life, or for any other application in which the failure of the SCILLC product could create a situation where personal injury or death may occur. Should Buyer purchase or use SCILLC products for any such unintended or unauthorized application, Buyer shall indemnify and hold SCILLC and its officers, employees, subsidiaries, affiliates, and distributors harmless against all claims, costs, damages, and expenses, and reasonable attorney fees arising out of, directly or indirectly, any claim of personal injury or death associated with such unintended or unauthorized use, even if such claim alleges that SCILLC was negligent regarding the design or manufacture of the part. SCILLC is an Equa

Mouser Electronics

Authorized Distributor

Click to View Pricing, Inventory, Delivery & Lifecycle Information:

ON Semiconductor: 3SK263-5-TG-E