# **SVC276**

### ON Semiconductor®

http://onsemi.com

## **Varactor Diode**

# Monolithic dual Varactor Diode for FM Tuning 16V, 50nA, CR=3.1, Q=100, MCPH3

### **Features**

- · Twin type with a good linearity of C-V characteristic. Excels in large input characteristic
- · Small package permits SVC276-applied sets to be compact and slim
- High capacitance ratio (V<sub>R</sub>=2.0 to 8.0V)
- · High Quality Factor

### **Specifications**

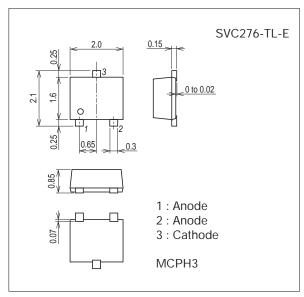
### Absolute Maximum Ratings at Ta=25°C

| Parameter            | Symbol | Conditions | Ratings     | Unit |
|----------------------|--------|------------|-------------|------|
| Reverse Voltage      | VR     |            | 16          | V    |
| Junction Temperature | Tj     |            | 125         | °C   |
| Storage Temperature  | Tstg   |            | -55 to +125 | °C   |

Stresses exceeding Maximum Ratings may damage the device. Maximum Ratings are stress ratings only. Functional operation above the Recommended Operating Conditions is not implied. Extended exposure to stresses above the Recommended Operating Conditions may affect device reliability.

### **Package Dimensions**

unit : mm (typ) 7019A-002

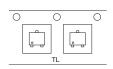


### **Product & Package Information**

• Package : MCPH3

• JEITA, JEDEC : SC-70, SOT-323 • Minimum Packing Quantity : 3,000 pcs./reel

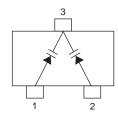
### Packing Type: TL



### Marking



### **Electrical Connection**



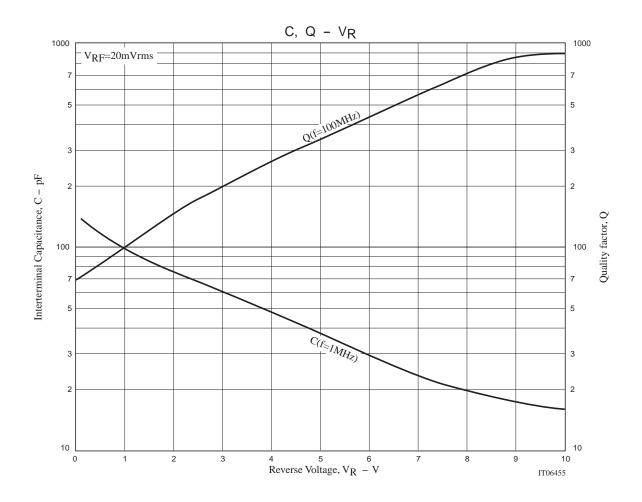
### Electrical Characteristics at Ta=25°C

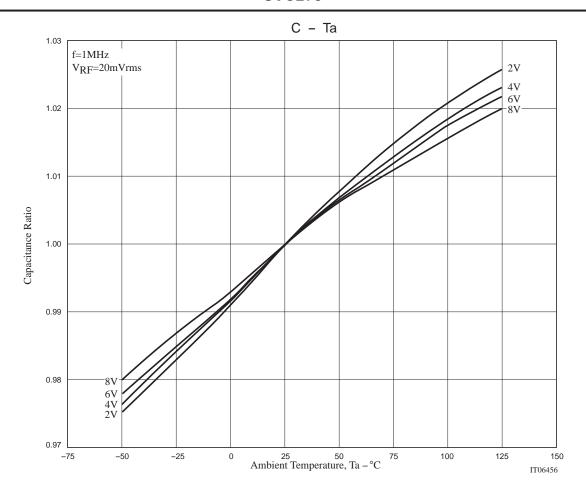
| Parameter                  | Symbol | Conditions                     | Ratings |     |       | Unit  |
|----------------------------|--------|--------------------------------|---------|-----|-------|-------|
|                            |        | Conditions                     | min     | typ | max   | UIIIL |
| Breakdown Voltage          | V(BR)R | I <sub>R</sub> =10μA           | 16      |     |       | V     |
| Reverse Current            | IR     | V <sub>R</sub> =10V            |         |     | 50    | nA    |
| Interterminal Capacitance* | C2.0V  | V <sub>R</sub> =2.0V, f=1MHz   | 73.72   |     | 79.77 | pF    |
|                            | C6.0V  | V <sub>R</sub> =6.0V, f=1MHz   | 25.50   |     | 33.61 | pF    |
|                            | C8.0V  | V <sub>R</sub> =8.0V, f=1MHz   | 18.04   |     | 23.78 | pF    |
| Quality Factor             | Q      | V <sub>R</sub> =2.0V, f=100MHz | 100     |     |       |       |
| Capacitance Ratio          | CR     | C2.0V / C8.0V                  | 3.1     |     |       |       |

Note)\*: Capacitance value per each diode

### **Ordering Information**

| Device      | Device Package |                | memo    |  |
|-------------|----------------|----------------|---------|--|
| SVC276-TL-E | МСРН3          | 3,000pcs./reel | Pb Free |  |



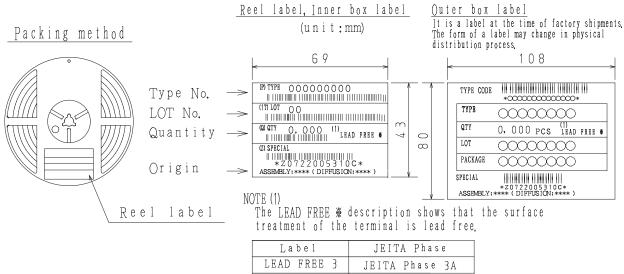


### **Taping Specification**

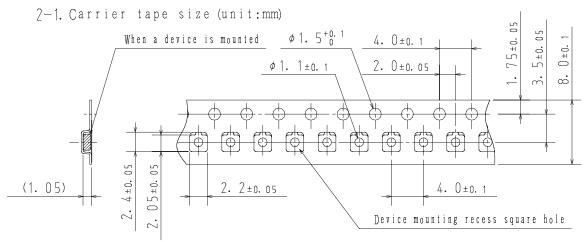
### SVC276-TL-E

### 1. Packing Format

| Package Name | Carrier Tape | Maximun Number of<br>devices contained (pcs) |           |           | Packing                  | format                   |  |
|--------------|--------------|--|-----------|-----------|--------------------------|--------------------------|--|
|              | Туре         | Reel   | Inner box | Outer box | Inner BOX (C-1)          | Outer BOX (A-7)          |  |
| мсрн3        | мсрн3        | 3,000  | 15, 000   | 90,000    | 5 reels contained        | 6 inner boxes contained  |  |
|              |              |  |           |           | Dimensions:mm (external) | Dimensions:mm (external) |  |
|              |              |  |           |           | 183×72×185               | 440×195×210              |  |

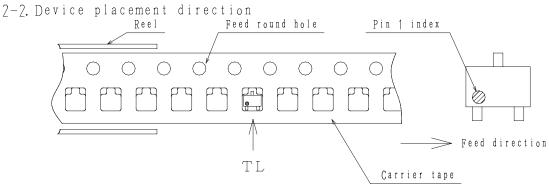


### 2. Taping configuration



LEAD FREE 4

JEITA Phase 3



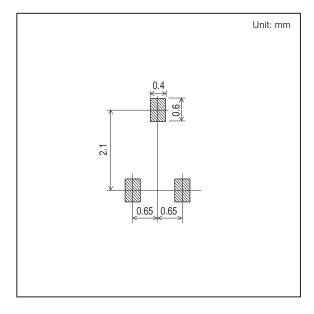
Those with pin 1 index on the feed hole side·····TL

### **Outline Drawing**

SVC276-TL-E

# Mass (g) Unit 0.007 For reference mm 2. 040.06 3 2. 040.06 3 2. 0.3 \*0.1 (M) A PINK! 3 \*|:Let indication

### Land Pattern Example



ON Semiconductor and the ON logo are registered trademarks of Semiconductor Components Industries, LLC (SCILLC). SCILLC owns the rights to a number of patents, trademarks, copyrights, trade secrets, and other intellectual property. A listing of SCILLC's product/patent coverage may be accessed at www.onsemi.com/site/pdf/Patent-Marking.pdf. SCILLC reserves the right to make changes without further notice to any products herein. SCILLC makes no warranty, representation or guarantee regarding the suitability of its products for any particular purpose, nor does SCILLC assume any liability arising out of the application or use of any product or circuit, and specifically disclaims any and all liability, including without limitation special, consequential or incidental damages. "Typical" parameters which may be provided in SCILLC data sheets and/or specifications can and do vary in different applications and actual performance may vary over time. All operating parameters, including "Typicals" must be validated for each customer application by customer's technical experts. SCILLC does not convey any license under its patent rights nor the rights of others. SCILLC products are not designed, intended, or authorized for use as components in systems intended for surgical implant into the body, or other applications intended to support or sustain life, or for any other application in which the failure of the SCILLC product could create a situation where personal injury or death may occur. Should Buyer purchase or use SCILLC products for any such unintended or unauthorized application, Buyer shall indemnify and hold SCILLC and its officers, employees, subsidiaries, affiliates, and distributors harmless against all claims, costs, damages, and expenses, and reasonable attorney fees arising out of, directly or indirectly, any claim of personal injury or death associated with such unintended or unauthorized use, even if such claim alleges that SCILLC was negligent regarding the design or manufacture of the part. SCILLC is an Equa

# **Mouser Electronics**

**Authorized Distributor** 

Click to View Pricing, Inventory, Delivery & Lifecycle Information:

 $\frac{\text{ON Semiconductor}}{\text{SVC276-TL-E}}$