SBE813

UIN

ON Semiconductor®

http://onsemi.com

Schottky Barrier Diode

30V, 3A, Low IR, Non-Monolithic Dual VEC8 Common Cathode

Applications

· High frequency rectification (switching regulators, converters, choppers)

Features

- · Small switching noise
- · Low leakage current and high reliability due to highly reliable planar structure
- · Ultrasmall package permitting applied sets to be small and slim

Specifications

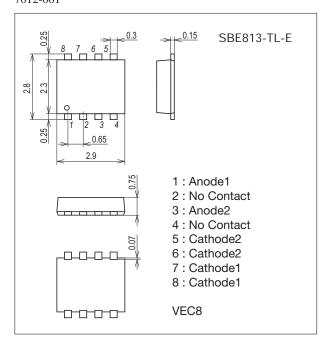
Absolute Maximum Ratings at Ta=25°C

Parameter	Symbol	Conditions	Ratings	Unit
Repetitive Peak Reverse Voltage	V _{RRM}		30	V
Nonrepetitive Peak Reverse Surge Voltage	VRSM		35	V
Average Output Current	IO		3.0	А
Surge Forward Current	IFSM	50Hz sine wave, 1 cycle	20	А
Junction Temperature	Tj		-55 to +125	°C
Storage Temperature	Tstg		-55 to +125	°C

Stresses exceeding Maximum Ratings may damage the device. Maximum Ratings are stress ratings only. Functional operation above the Recommended Operating Conditions is not implied. Extended exposure to stresses above the Recommended Operating Conditions may affect device reliability.

Package Dimensions

unit : mm (typ) 7012-001



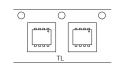
Product & Package Information

• Package : VEC8

• JEITA, JEDEC :-

• Minimum Packing Quantity : 3,000 pcs./reel

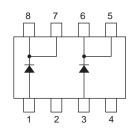
Packing Type: TL



Marking



Electrical Connection



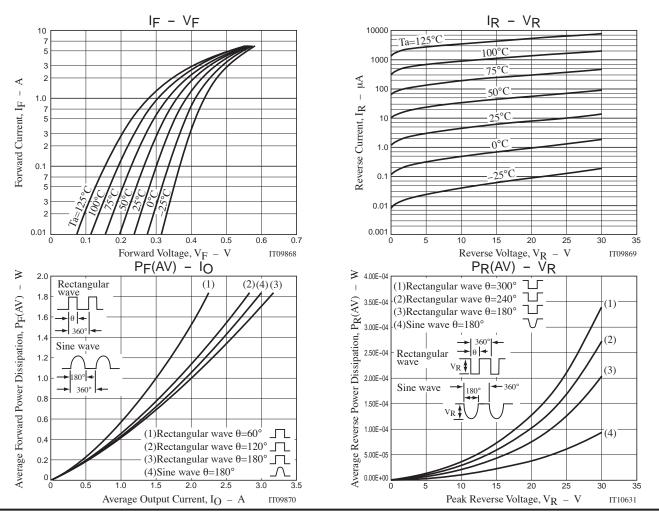
September, 2013

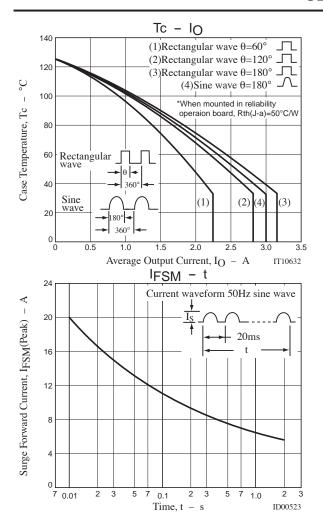
Electrical Characteristics at Ta=25°C

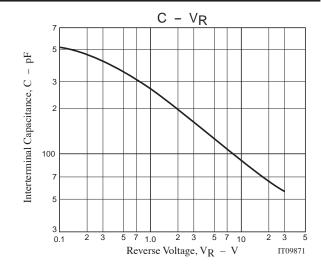
Parameter	Symbol	Conditions	Ratings			Unit
Parameter		Conditions	min	typ	max	Utill
Reverse Voltage	VR	I _R =0.5mA	30			V
Forward Voltage	V _F 1	I _F =2.0A		0.435	0.485	V
	V _F 2	IF=3.0A		0.47	0.52	V
Reverse Current	IR	V _R =15V			42	μΑ
Interterminal Capacitance	С	V _R =10V, f=1MHz		90		pF
Reverse Recovery Time	t _{rr}	IF=IR=100mA, See specified Test Circuit.			20	ns
Thermal Resistance	Rth(j-a)	When mounted on ceramic substrate (1200mm ² ×0.8mm)		50		°C/W

Ordering Information

Device	Device Package		memo	
SBE813-TL-E	VEC8	3,000pcs./reel	Pb Free	





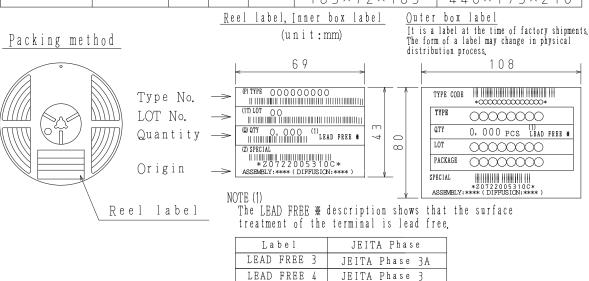


Taping Specification

SBE813-TL-E

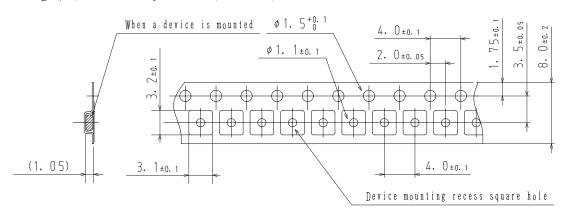
1. Packing Format

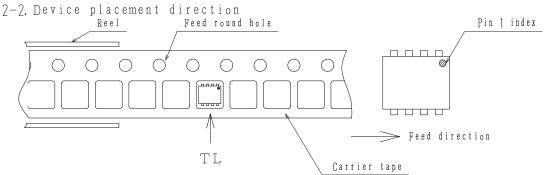
Package Name	Carrier Tape	Maximum Number of devices contained (pcs)			Packing format		
	Туре	Reel	Inner box	Outer box	Inner BOX (C-1)	Outer BOX (A-7)	
VEC8	СРН6	3, 000	15, 000	90,000	5 reels contained	6 inner boxes contained	
					Dimensions:mm (external)	Dimensions:mm (external)	
					183×72×185	440×195×210	



2. Taping configuration

2-1. Carrier tape size (unit:mm)

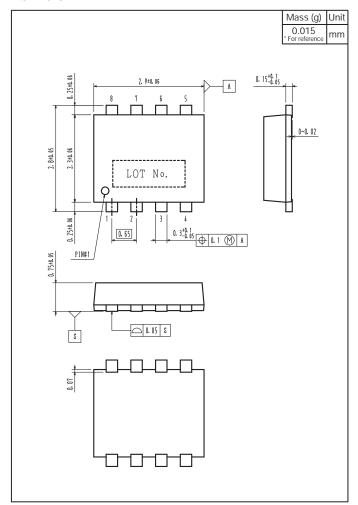




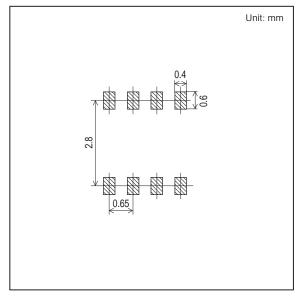
Those with oen electrode terminal on the feed hole side·····TL

Outline Drawing

SBE813-TL-E



Land Pattern Example



ON Semiconductor and the ON logo are registered trademarks of Semiconductor Components Industries, LLC (SCILLC). SCILLC owns the rights to a number of patents, trademarks, copyrights, trade secrets, and other intellectual property. A listing of SCILLC's product/patent coverage may be accessed at www.onsemi.com/site/pdf/Patent-Marking.pdf. SCILLC reserves the right to make changes without further notice to any products herein. SCILLC makes no warranty, representation or guarantee regarding the suitability of its products for any particular purpose, nor does SCILLC assume any liability arising out of the application or use of any product or circuit, and specifically disclaims any and all liability, including without limitation special, consequential or incidental damages. "Typical" parameters which may be provided in SCILLC data sheets and/or specifications can and do vary in different applications and actual performance may vary over time. All operating parameters, including "Typicals" must be validated for each customer application by customer's technical experts. SCILLC does not convey any license under its patent rights nor the rights of others. SCILLC products are not designed, intended, or authorized for use as components in systems intended for surgical implant into the body, or other applications intended to support or sustain life, or for any other application in which the failure of the SCILLC product could create a situation where personal injury or death may occur. Should Buyer purchase or use SCILLC products for any such unintended or unauthorized application, Buyer shall indemnify and hold SCILLC and its officers, employees, subsidiaries, affiliates, and distributors harmless against all claims, costs, damages, and expenses, and reasonable attorney fees arising out of, directly or indirectly, any claim of personal injury or death associated with such unintended or unauthorized use, even if such claim alleges that SCILLC was negligent regarding the design or manufacture of the part. SCILLC is an Equa

Mouser Electronics

Authorized Distributor

Click to View Pricing, Inventory, Delivery & Lifecycle Information:

ON Semiconductor: SBE813-TL-E