# **SB80W06T**

# ON Semiconductor®

#### ON Semiconducti

http://onsemi.com

# **Schottky Barrier Diode**

60V, 8A, Low IR, Monolithic Dual TP Common Cathode

## **Applications**

· High frequency rectification (switching regulators, converters, choppers)

#### **Features**

- Low forward voltage (VF max=0.6V)
- · Low switching noise
- · Halogen free compliance

- · Fast reverse recovery time
- · High reliability due to highly reliable planar structure

## **Specifications**

#### Absolute Maximum Ratings at Ta=25°C

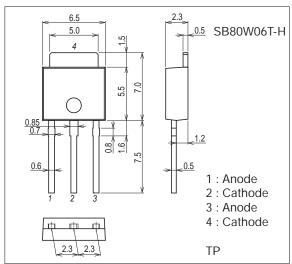
Parameter	Symbol	Conditions	Ratings	Unit
Repetitive Peak Reverse Voltage	VRRM		60	V
Nonrepetitive Peak Reverse Surge Voltage	V <sub>RSM</sub>		66	V

Continued on next page.

Stresses exceeding Maximum Ratings may damage the device. Maximum Ratings are stress ratings only. Functional operation above the Recommended Operating Conditions is not implied. Extended exposure to stresses above the Recommended Operating Conditions may affect device reliability.

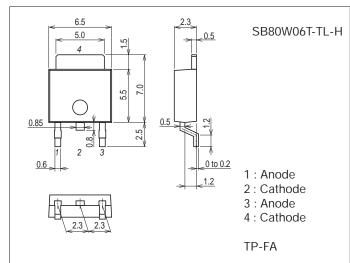
#### **Package Dimensions**

unit : mm (typ) 7518-001



#### **Package Dimensions**

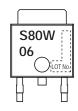
unit : mm (typ) 7003-002



#### **Product & Package Information**

- Package : TP
- JEITA, JEDEC : SC-64, TO-251, SOT-553, DPAK
- Minimum Packing Quantity: 500 pcs./bag

# Marking (TP, TP-FA)

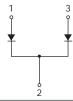


- Package : TP-FA
- JEITA, JEDEC: SC-63, TO-252, SOT-428, DPAK
- Minimum Packing Quantity: 700 pcs./reel

Packing Type (TP-FA): TL

Electrical Connection





#### **SB80W06T**

#### Continued from preceding page.

Parameter Symb		Conditions	Ratings	Unit
Average Output Current	I <sub>O</sub> *2	50Hz resistive load, sine wave Tc=130°C	4	А
Average Output Current	I <sub>0</sub> *1	50Hz resistive load, sine wave Tc=83°C	8	А
Surge Forward Current	I <sub>FSM</sub>	50Hz sine wave, 1 cycle	40	А
Junction Temperature	Tj		-55 to +150	°C
Storage Temperature	Tstg		-55 to +150	°C

Note) \*1. Indicates the total value

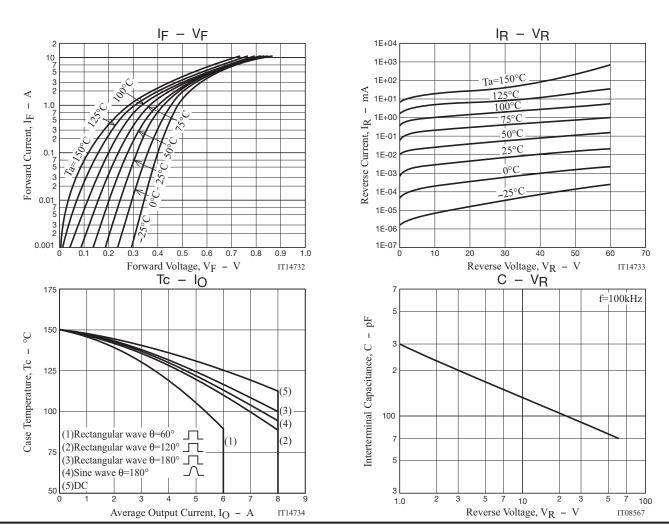
#### Electrical Characteristics at Ta=25°C

Parameter	Symbol	Conditions	Ratings			Unit
Parameter	Symbol		min	typ	max	Onn
Reverse Voltage	VR	I <sub>R</sub> =1mA, Tj=25°C *2	60			V
Forward Voltage	VF	I <sub>F</sub> =3.0A, Tj=25°C *2			0.6	V
Reverse Current	IR	V <sub>R</sub> =30V, Tj=25°C *2			0.1	mA
Interterminal Capacitance	С	V <sub>R</sub> =10V, Tj=25°C *2		130		pF
Transient Thermal Resistance	Rth(j-c)	Junction-Case : Smoothed DC		6		°C / W

Note) \*2. Value per element

#### **Ordering Information**

Device	Package	Shipping	memo
SB80W06T-H	TP	500pcs./bag	Pb Free and Halogen Free
SB80W06T-TL-H	TP-FA	700pcs./reel	Pb Fiee and Halogen Fiee



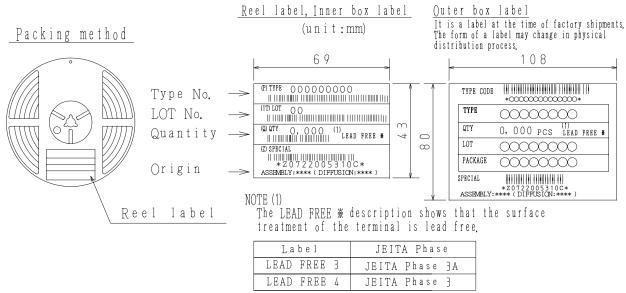
<sup>\*2.</sup> Value per element

## Taping Specification

#### SB80W06T-TL-H

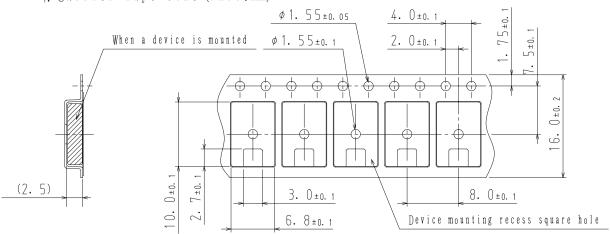
Packing Format

Package Name	Carrier Tape	Maximum Number of devices contained (pcs)			Packing	format
	Туре	Reel	Inner box	Outer box	Inner BOX (C-1)	Outer BOX (A-7)
TP-FA	TP	700	2, 100	12, 600	3 reels contained	6 inner boxes contained
					Dimensions:mm (external)	Dimensions:mm (external)
					183×72×185	440×195×210

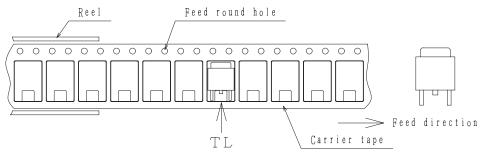


### Taping configuration

1. Carrier tape size (unit:mm)



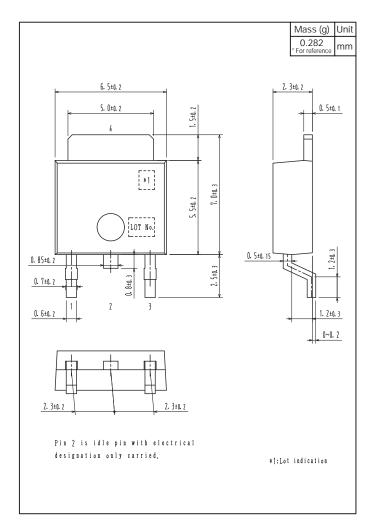
7. Device placement direction

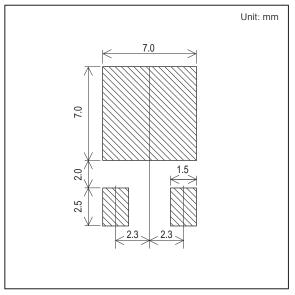


Those with one electrode terminal on the feed hole side · · · · · TL

## Outline Drawing SB80W06T-TL-H

## **Land Pattern Example**



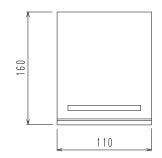


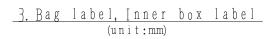
# Bag Packing Specification SB80W06T-H

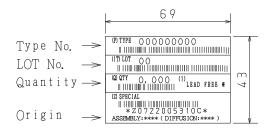
## 1. Packing Format

Package Name	Maximum Number of devices contained (pcs)				
1 4 0 14 6 0 14 8 110	Bag	Inner box	Outer box		
TP		B-1	A-1	A-2 30,000	
1 1	500	10,000	50,000		
		Packing format (Dimensions:mm (external))			
		Inner box	Outer	bох	
		B-1	A-1	A-2	
	4 4 5 × 2 2 5 × 5 5		470×250×300	470×250×190	

# 2. Bag dimensions (unit:mm)

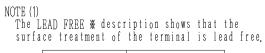






# 4. Outer box label (unit:mm)

It is a label at the time of factory shipments, The form of a label may change in physical distribution process,

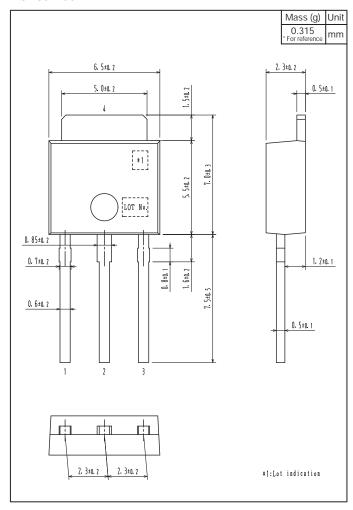


Label			JEITA Phase
LEAD	FREE	3	JEITA Phase 3A
LEAD	FREE	4	JEITA Phase 3

	TYPE CODE
	TYPE OOOOOOO
	QTY 0, 000 PCS (1)
8	TOT 00000000
	PACKAGE OCCOO
	SPECIAL ####################################
	*Z0722005310C* ASSEMBLY:**** (DIFFUSION:****)
	108
Ī	~

## **Outline Drawing**

SB80W06T-H



ON Semiconductor and the ON logo are registered trademarks of Semiconductor Components Industries, LLC (SCILLC). SCILLC owns the rights to a number of patents, trademarks, copyrights, trade secrets, and other intellectual property. A listing of SCILLC's product/patent coverage may be accessed at www.onsemi.com/site/pdf/Patent-Marking.pdf. SCILLC reserves the right to make changes without further notice to any products herein. SCILLC makes no warranty, representation or guarantee regarding the suitability of its products for any particular purpose, nor does SCILLC assume any liability arising out of the application or use of any product or circuit, and specifically disclaims any and all liability, including without limitation special, consequential or incidental damages. "Typical" parameters which may be provided in SCILLC data sheets and/or specifications can and do vary in different applications and actual performance may vary over time. All operating parameters, including "Typicals" must be validated for each customer application by customer's technical experts. SCILLC does not convey any license under its patent rights nor the rights of others. SCILLC products are not designed, intended, or authorized for use as components in systems intended for surgical implant into the body, or other applications intended to support or sustain life, or for any other application in which the failure of the SCILLC product could create a situation where personal injury or death may occur. Should Buyer purchase or use SCILLC products for any such unintended or unauthorized application, Buyer shall indemnify and hold SCILLC and its officers, employees, subsidiaries, affiliates, and distributors harmless against all claims, costs, damages, and expenses, and reasonable attorney fees arising out of, directly or indirectly, any claim of personal injury or death associated with such unintended or unauthorized use, even if such claim alleges that SCILLC was negligent regarding the design or manufacture of the part. SCILLC is an Equa

# **Mouser Electronics**

**Authorized Distributor** 

Click to View Pricing, Inventory, Delivery & Lifecycle Information:

**ON Semiconductor:** 

SB80W06T-H SB80W06T-TL-H