CPH6636R

ON Semiconductor®

http://onsemi.com

N-Channel Power MOSFET 24V, 6A, 20mΩ, Dual CPH6 Common Drain

Features

- Low On-resistance
- Best suited for LiB charging and discharging switch
- With a built-in gate resistor
- Protection diode in

- 2.5V drive
- Common-drain type
- Halogen free compliance

Specifications

Absolute Maximum Ratings at Ta = 25°C

| Parameter | Symbol | Conditions | Ratings | Unit |
|-----------------------------|-----------------|--|--------------|------|
| Drain to Source Voltage | VDSS | | 24 | V |
| Gate to Source Voltage | VGSS | | ±12 | V |
| Drain Current (DC) | ID | | 6 | Α |
| Drain Current (Pulse) | I _{DP} | PW≤10μs, duty cycle≤1% | 36 | Α |
| Allowable Power Dissipation | PD | When mounted on ceramic substrate(900mm ² ×0.8mm) 1unit | 0.9 | W |
| Total Dissipation | PT | When mounted on ceramic substrate(900mm²×0.8mm) | 1.0 | W |
| Channel Temperature | Tch | | 150 | °C |
| Storage Temperature | Tstg | | - 55 to +150 | °C |

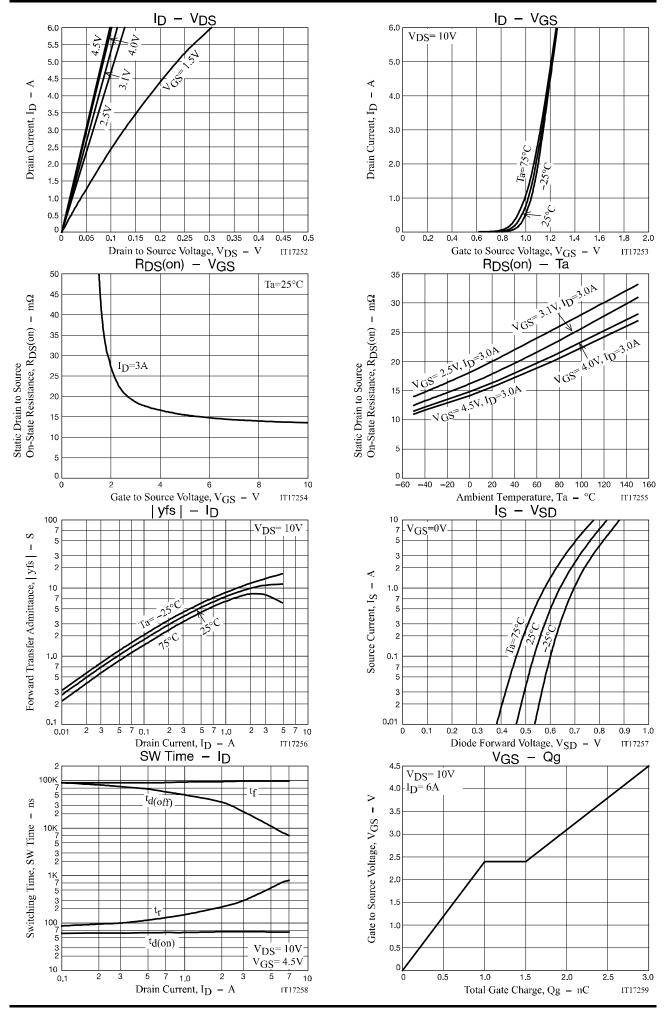
Stresses exceeding Maximum Ratings may damage the device. Maximum Ratings are stress ratings only. Functional operation above the Recommended Operating Conditions is not implied. Extended exposure to stresses above the Recommended Operating Conditions may affect device reliability.

Electrical Characteristics at Ta = 25°C

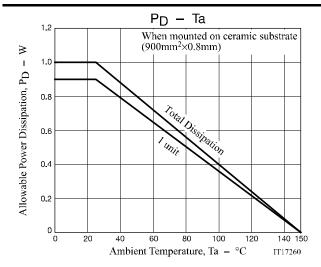
| | Symbol | 2 | Ratings | | | |
|--|-----------------------|---|---------|-------|------|------|
| Parameter | | Conditions | min | typ | max | Unit |
| Drain to Source Breakdown Voltage | V(BR)DSS | I _D =1mA, V _{GS} =0V | 24 | | | V |
| Zero-Gate Voltage Drain Current | IDSS | V _{DS} =20V, V _{GS} =0V | | | 1 | μΑ |
| Gate to Source Leakage Current | IGSS | V _{GS} =±8V, V _{DS} =0V | | | ±1 | μΑ |
| Cutoff Voltage | V _{GS} (off) | V _{DS} =10V, I _D =1mA | 0.5 | | 1.3 | ٧ |
| Forward Transfer Admittance | yfs | V _{DS} =10V, I _D =3A | | 11 | | S |
| | R _{DS} (on)1 | I _D =3A, V _{GS} =4.5V | 12.8 | 16 | 20 | mΩ |
| Chatia Basia da Cassas On Chata Basiatas | R _{DS} (on)2 | I _D =3A, V _{GS} =4.0V | 13.3 | 16.7 | 21.7 | mΩ |
| Static Drain to Source On-State Resistance | R _{DS} (on)3 | I _D =3A, V _{GS} =3.1V | 14.6 | 18.3 | 25.6 | mΩ |
| | R _{DS} (on)4 | I _D =3A, V _{GS} =2.5V | 16.4 | 20.5 | 28.7 | mΩ |
| Turn-ON Delay Time | t _d (on) | | | 65 | | ns |
| Rise Time | t _r | 0 | | 300 | | ns |
| Turn-OFF Delay Time | t _d (off) | See specified Test Circuit. | | 22000 | | ns |
| Fall Time | tf | | | 98000 | | ns |
| Total Gate Charge | Qg | | | 3 | | nC |
| Gate to Source Charge | Qgs | V _{DS} =10V, V _{GS} =4.5V, I _D =6A | | 1 | | nC |
| Gate to Drain "Miller" Charge | Qgd |] | | 0.5 | | nC |
| Diode Forward Voltage | V _{SD} | I _S =6A, V _{GS} =0V | | 0.78 | 1.2 | ٧ |

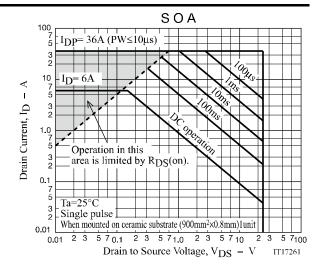
ORDERING INFORMATION

See detailed ordering and shipping information on page 4 of this data sheet.



CPH6636R





Package Dimensions

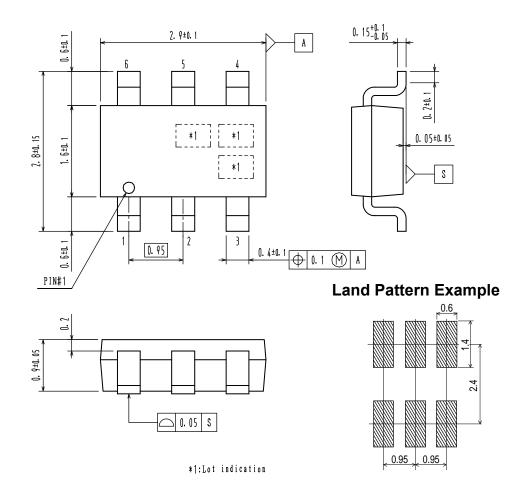
CPH6636R-TL-W

CPH6

CASE 318BD ISSUE O

Unit: mm

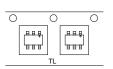
- 1: Source1
- 2: Drain
- 3: Source2
- 4: Gate2
- 5: Drain
- 6: Gate1



Ordering & Package Information

| Device | Package | Shipping | note |
|---------------|--------------------------------|----------------------|--------------------------------|
| CPH6636R-TL-W | CPH6, SC-74 SOT-26, SOT-457 | 3,000 pcs. / reel | Pb-Free And Halogen Free |

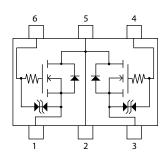
Packing Type:TL



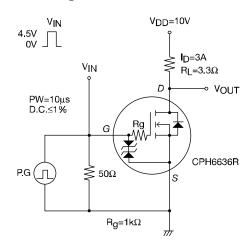
Marking



Electrical Connection



Switching Time Test Circuit



CPH6636R

Note on usage: Since the CPH6636R is a MOSFET product, please avoid using this device in the vicinity of highly charged objects.

ON Semiconductor and the ON logo are registered trademarks of Semiconductor Components Industries, LLC (SCILLC). SCILLC owns the rights to a number of patents, trademarks, copyrights, trade secrets, and other intellectual property. A listing of SCILLC's product/patent coverage may be accessed at www.onsemi.com/site/pdf/Patent-Marking.pdf. SCILLC reserves the right to make changes without further notice to any products herein. SCILLC makes no warranty, representation or guarantee regarding the suitability of its products for any particular purpose, nor does SCILLC assume any liability arising out of the application or use of any product or circuit, and specifically disclaims any and all liability, including without limitation special, consequential or incidental damages. "Typical" parameters which may be provided in SCILLC data sheets and/or specifications can and do vary in different applications and actual performance may vary over time. All operating parameters, including "Typicals" must be validated for each customer application by customer's technical experts. SCILLC does not convey any license under its patent rights nor the rights of others. SCILLC products are not designed, intended, or authorized for use as components in systems intended for surgical implant into the body, or other applications intended to support or sustain life, or for any other application in which the failure of the SCILLC product could create a situation where personal injury or death may occur. Should Buyer purchase or use SCILLC products for any such unintended or unauthorized application, Buyer shall indemnify and hold SCILLC and its officers, employees, subsidiaries, affiliates, and distributors harmless against all claims, costs, damages, and expenses, and reasonable attorney fees arising out of, directly or indirectly, any claim of personal injury or death associated with such unintended or unauthorized use, even if such claim alleges that SCILLC was negligent regarding the design or manufacture of the part. SCILLC is an Equa

Mouser Electronics

Authorized Distributor

Click to View Pricing, Inventory, Delivery & Lifecycle Information:

ON Semiconductor: CPH6636R-TL-W