M1MA141KT1G, M1MA142KT1G

Single Silicon Switching Diode

This Silicon Epitaxial Planar Diode is designed for use in ultra high speed switching applications. This device is housed in the SC-70 package which is designed for low power surface mount applications.

Features

- Fast t_{rr} , < 3.0 ns
- Low C_D , < 2.0 pF
- These Devices are Pb-Free, Halogen Free/BFR Free and are RoHS Compliant

MAXIMUM RATINGS $(T_A = 25^{\circ}C)$

Rating	Symbol	Value	Unit	
Reverse Voltage	M1MA141KT1 M1MA142KT1	V _R	40 80	Vdc
Peak Reverse Voltage	M1MA141KT1 M1MA142KT1	V _{RM}	40 80	Vdc
Forward Current		Ιϝ	100	mAdc
Peak Forward Current		I _{FM}	225	mAdc
Peak Forward Surge Cur	rent	I _{FSM} (Note 1)	500	mAdc

THERMAL CHARACTERISTICS

Rating	Symbol	Max	Unit
Power Dissipation	P _D	150	mW
Junction Temperature	TJ	150	°C
Storage Temperature	T _{stg}	-55 ~ +150	°C

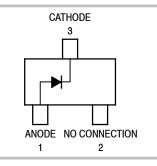
Stresses exceeding Maximum Ratings may damage the device. Maximum Ratings are stress ratings only. Functional operation above the Recommended Operating Conditions is not implied. Extended exposure to stresses above the Recommended Operating Conditions may affect device reliability.

1. t = 1 sec



ON Semiconductor®

http://onsemi.com





SC-70 (SOT-323) CASE 419 STYLE 2

MARKING DIAGRAM



Mx = Device Code x = H for 141 I for 142

M = Date Code*

= Pb-Free Package

(Note: Microdot may be in either location)
*Date Code orientation may vary depending upon manufacturing location.

ORDERING INFORMATION

Device	Package	Shipping [†]
M1MA141KT1G	SC-70 (Pb-Free)	3000/Tape & Reel
M1MA142KT1G	SC-70 (Pb-Free)	3000/Tape & Reel

†For information on tape and reel specifications, including part orientation and tape sizes, please refer to our Tape and Reel Packaging Specifications Brochure, BRD8011/D.

1

M1MA141KT1G, M1MA142KT1G

ELECTRICAL CHARACTERISTICS $(T_A = 25^{\circ}C)$

Characteristic		Condition	Symbol	Min	Max	Unit
Reverse Voltage Leakage Current	M1MA141KT1 M1MA142KT1	V _R = 35 V V _R = 75 V	I _R	-	0.1	μAdc
Forward Voltage		I _F = 100 mA	V _F	-	1.2	Vdc
Reverse Breakdown Voltage	M1MA141KT1 M1MA142KT1	I _R = 100 μA	V _R	40 80	-	Vdc
Diode Capacitance		V _R = 0, f = 1.0 MHz	C _D	-	2.0	pF
Reverse Recovery Time (Figure 1)		I_F = 10 mA, V_R = 6.0 V, R_L = 100 Ω , I_{rr} = 0.1 I_R	t _{rr} (Note 2)	1	3.0	ns

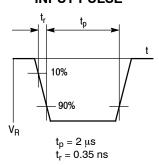
^{2.} t_{rr} Test Circuit

M1MA141KT1G, M1MA142KT1G

RECOVERY TIME EQUIVALENT TEST CIRCUIT

A RL

INPUT PULSE



OUTPUT PULSE

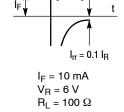
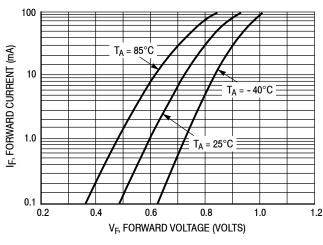


Figure 1. Recovery Time Equivalent Test Circuit



1.0

T_A = 150°C

T_A = 125°C

T_A = 85°C

T_A = 55°C

0.01

T_A = 25°C

V_B, REVERSE VOLTAGE (VOLTS)

Figure 2. Forward Voltage

Figure 3. Reverse Current

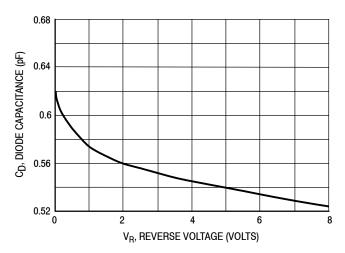
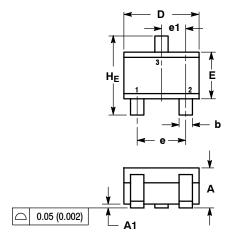


Figure 4. Diode Capacitance

M1MA141KT1G, M1MA142KT1G

PACKAGE DIMENSIONS

SC-70 (SOT-323) CASE 419-04



ISSUE N

- 1. DIMENSIONING AND TOLERANCING PER ANSI Y14.5M. 1982.
 - CONTROLLING DIMENSION: INCH.

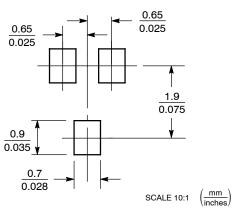
	MILLIMETERS			INCHES		
DIM	MIN	NOM	MAX	MIN	NOM	MAX
Α	0.80	0.90	1.00	0.032	0.035	0.040
A1	0.00	0.05	0.10	0.000	0.002	0.004
A2		0.70 REF			0.028 REF	
b	0.30	0.35	0.40	0.012	0.014	0.016
С	0.10	0.18	0.25	0.004	0.007	0.010
D	1.80	2.10	2.20	0.071	0.083	0.087
E	1.15	1.24	1.35	0.045	0.049	0.053
е	1.20	1.30	1.40	0.047	0.051	0.055
e1	0.65 BSC		0.026 BSC			
L	0.20	0.38	0.56	0.008	0.015	0.022
HE	2.00	2.10	2.40	0.079	0.083	0.095

STYLE 2:

PIN 1. ANODE

N.C.
 CATHODE

SOLDERING FOOTPRINT*



*For additional information on our Pb-Free strategy and soldering details, please download the ON Semiconductor Soldering and Mounting Techniques Reference Manual, SOLDERRM/D.

ON Semiconductor and 👊 are registered trademarks of Semiconductor Components Industries, LLC (SCILLC). SCILLC reserves the right to make changes without further notice to any products herein. SCILLC makes no warranty, representation or guarantee regarding the suitability of its products for any particular purpose, nor does SCILLC assume any liability arising out of the application or use of any product or circuit, and specifically disclaims any and all liability, including without limitation special, consequential or incidental damages. "Typical" parameters which may be provided in SCILLC data sheets and/or specifications can and do vary in different applications and actual performance may vary over time. All operating parameters, including "Typicals" must be validated for each customer application by customer's technical experts. SCILLC does not convey any license under its patent rights nor the rights of others. SCILLC products are not designed, intended, or authorized for use as components in systems intended for surgical implant into the body, or other applications intended to support or sustain life, or for any other application in which the failure of the SCILLC product could create a situation where personal injury or death may occur. Should Buyer purchase or use SCILLC products for any such unintended or unauthorized application, Buyer shall indemnify and hold SCILLC and its officers, employees, subsidiaries, affiliates, and distributors harmless against all claims, costs, damages, and expenses, and reasonable attorney fees arising out of, directly or indirectly, any claim of personal injury or death associated with such unintended or unauthorized use, even if such claim alleges that SCILLC was negligent regarding the design or manufacture of the part. SCILLC is an Equal Opportunity/Affirmative Action Employer. This literature is subject to all applicable copyright laws and is not for resale in any manner.

PUBLICATION ORDERING INFORMATION

LITERATURE FULFILLMENT:

Literature Distribution Center for ON Semiconductor P.O. Box 5163, Denver, Colorado 80217 USA Phone: 303-675-2175 or 800-344-3860 Toll Free USA/Canada Fax: 303-675-2176 or 800-344-3867 Toll Free USA/Canada Email: orderlit@onsemi.com

N. American Technical Support: 800-282-9855 Toll Free USA/Canada

Europe, Middle East and Africa Technical Support: Phone: 421 33 790 2910 Japan Customer Focus Center Phone: 81-3-5773-3850

ON Semiconductor Website: www.onsemi.com

Order Literature: http://www.onsemi.com/orderlit

For additional information, please contact your loca Sales Representative

Mouser Electronics

Authorized Distributor

Click to View Pricing, Inventory, Delivery & Lifecycle Information:

ON Semiconductor: M1MA141KT1G