MSB92ASWT1G, MSB92AS1WT1G

PNP Silicon General Purpose High Voltage Transistor

This PNP Silicon Planar Transistor is designed for general purpose amplifier applications. This device is housed in the SC-70/SOT-323 package which is designed for low power surface mount applications.

Features

• These Devices are Pb–Free, Halogen Free/BFR Free and are RoHS Compliant

MAXIMUM RATINGS ($T_A = 25^{\circ}C$)

Rating	Symbol	Value	Unit	
Collector-Base Voltage	V _{(BR)CBO}	-300	Vdc	
Collector-Emitter Voltage	V _{(BR)CEO}	-300	Vdc	
Emitter-Base Voltage	V _{(BR)EBO}	-5.0	Vdc	
Collector Current – Continuous	Ι _C	500	mAdc	
ESD Rating: Human Body Model Machine Model	ESD	Class 1C Class C	-	

THERMAL CHARACTERISTICS

Rating	Symbol	Max	Unit
Power Dissipation (Note 1)	PD	150	mW
Junction Temperature	TJ	150	°C
Storage Temperature Range	T _{stg}	–55 to +150	°C

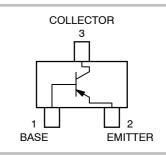
Stresses exceeding Maximum Ratings may damage the device. Maximum Ratings are stress ratings only. Functional operation above the Recommended Operating Conditions is not implied. Extended exposure to stresses above the Recommended Operating Conditions may affect device reliability.

1. Device mounted on a FR-4 glass epoxy printed circuit board using the minimum recommended footprint.



ON Semiconductor®

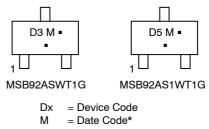
http://onsemi.com





SC-70 (SOT-323) CASE 419 STYLE 3

MARKING DIAGRAM



= Pb-Free Package

(Note: Microdot may be in either location) *Date Code orientation may vary depending upon manufacturing location.

ORDERING INFORMATION

Device	Package	Shipping [†]
MSB92ASWT1G	SC–70 (Pb–Free)	3000/Tape & Reel
MSB92AS1WT1G	SC–70 (Pb–Free)	3000/Tape & Reel

†For information on tape and reel specifications, including part orientation and tape sizes, please refer to our Tape and Reel Packaging Specifications Brochure, BRD8011/D.

MSB92ASWT1G, MSB92AS1WT1G

ELECTRICAL CHARACTERISTICS

V _{(BR)CEO} V _{(BR)CBO}	-300 -300	-	Vdc
V _{(BR)CBO}	-300		
		-	Vdc
V _{(BR)EBO}	-5.0	-	Vdc
I _{CBO}	-	-0.25	μA
I _{EBO}	-	-0.1	μΑ
h _{FE1} h _{FE2} h _{FE3}	120 40 25	200 _ _	_
V _{CE(sat)}	-	-0.5	Vdc
V _{BE(sat)}	-	-0.9	Vdc
fT	50	-	MHz
	I _{CBO} I _{EBO} hFE1 hFE2 hFE3 V _{CE(sat)} V _{BE(sat)}	ICBO - ICBO - IEBO - hFE1 120 hFE2 40 hFE3 25 VCE(sat) - VBE(sat) -	$\begin{array}{c c c c c c c c c c c c c c c c c c c $

 C_{cb}

6.0

_

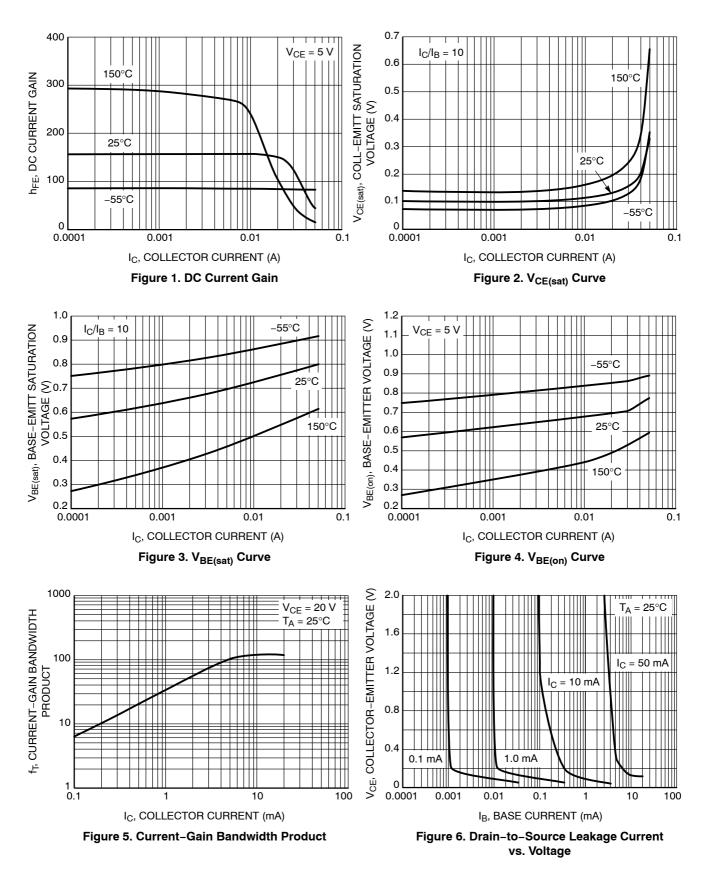
pF

Collector-Base Capacitance ($V_{CB} = -20$ Vdc, $I_E = 0$, f = 1.0 MHz)

2. Pulse Test: Pulse Width \leq 300 µs, D.C. \leq 2%.

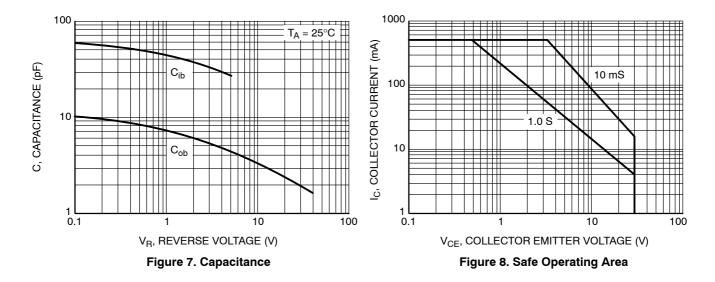
MSB92ASWT1G, MSB92AS1WT1G

TYPICAL CHARACTERISTICS



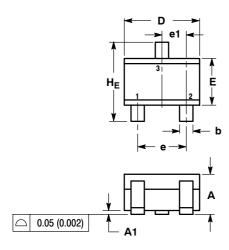
MSB92ASWT1G, MSB92AS1WT1G

TYPICAL CHARACTERISTICS



PACKAGE DIMENSIONS

SC-70 (SOT-323) CASE 419-04 **ISSUE N**

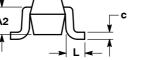


Α2

NOTES

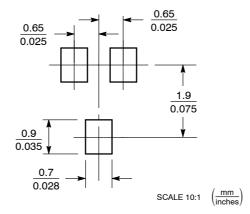
1. DIMENSIONING AND TOLERANCING PER ANSI Y14.5M, 1982. 2. CONTROLLING DIMENSION: INCH.

	MILLIMETERS			INCHES		
DIM	MIN	NOM	MAX	MIN	NOM	MAX
Α	0.80	0.90	1.00	0.032	0.035	0.040
A1	0.00	0.05	0.10	0.000	0.002	0.004
A2	0.70 REF			0.028 REF		
b	0.30	0.35	0.40	0.012	0.014	0.016
С	0.10	0.18	0.25	0.004	0.007	0.010
D	1.80	2.10	2.20	0.071	0.083	0.087
Е	1.15	1.24	1.35	0.045	0.049	0.053
е	1.20	1.30	1.40	0.047	0.051	0.055
e1	0.65 BSC			0.026 BSC		
L	0.20	0.38	0.56	0.008	0.015	0.022
ΗE	2.00	2.10	2.40	0.079	0.083	0.095



STYLE 3: PIN 1. BASE 2. EMITTER
3. COLLECTOR

SOLDERING FOOTPRINT*



*For additional information on our Pb-Free strategy and soldering details, please download the ON Semiconductor Soldering and Mounting Techniques Reference Manual, SOLDERRM/D.

ON Semiconductor and 💷 are registered trademarks of Semiconductor Components Industries, LLC (SCILLC). SCILLC reserves the right to make changes without further notice to any products herein. SCILIC makes no warranty, representation or guarantee regarding the suitability of its products for any particular purpose, nor does SCILIC assume any liability arising out of the application or use of any product or circuit, and specifically disclaims any and all liability, including without limitation special, consequential or incidental damages. "Typical" parameters which may be provided in SCILIC data sheets and/or specifications can and do vary in different applications and actual performance may vary over time. All operating parameters, including "Typicals" must be validated for each customer application by customer's technical experts. SCILIC obsent or any liability nor the rights of others. SCILIC products are not designed, intended, or authorized for use a components in systems intended for surgical implant into the body, or other applications are specified to the COULY of the COUL intended to support or sustain life, or for any other application in which the failure of the SCILLC product could create a situation where personal injury or death may occur. Should Buyer purchase or use SCILLC products for any such unintended or unauthorized application, Buyer shall indemnify and hold SCILLC and its officers, employees, subsidiaries, affiliates, and distributors harmless against all claims, costs, damages, and expenses, and reasonable attorney fees arising out of, directly or indirectly, any claim of personal injury or death associated with such unintended or unauthorized use, even if such claim alleges that SCILLC was negligent regarding the design or manufacture of the part. SCILLC is an Equal Opportunity/Affirmative Action Employer. This literature is subject to all applicable copyright laws and is not for resale in any manner.

PUBLICATION ORDERING INFORMATION

LITERATURE FULFILLMENT

Literature Distribution Center for ON Semiconductor P.O. Box 5163, Denver, Colorado 80217 USA Phone: 303-675-2175 or 800-344-3860 Toll Free USA/Canada Fax: 303-675-2176 or 800-344-3867 Toll Free USA/Canada Email: orderlit@onsemi.com

N. American Technical Support: 800-282-9855 Toll Free USA/Canada

Europe, Middle East and Africa Technical Support: Phone: 421 33 790 2910 Japan Customer Focus Center

Phone: 81-3-5773-3850

ON Semiconductor Website: www.onsemi.com

Order Literature: http://www.onsemi.com/orderlit

For additional information, please contact your local Sales Representative

Mouser Electronics

Authorized Distributor

Click to View Pricing, Inventory, Delivery & Lifecycle Information:

ON Semiconductor: MSB92ASWT1G