SB3003CH



Schottky Barrier Diode 30V, 3A, Low IR, Single

www.onsemi.com

Applications

· High frequency rectification (switching regulators, converters, choppers)

Features

- · Small switching noise
- · Low leakage current and high reliability due to highly reliable planar structure
- · Ultrasmall package permitting applied sets to be small and slim (Mounting height 0.9mm)
- · Halogen free compliance : SB3003CH-TL-W

Specifications

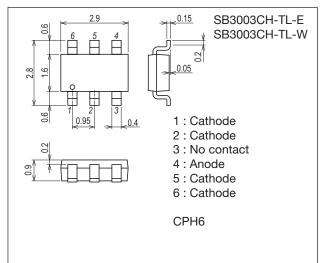
Absolute Maximum Ratings at Ta=25°C

Parameter	Symbol	Conditions	Ratings	Unit
Repetitive Peak Reverse Voltage	VRRM		30	V
Nonrepetitive Peak Reverse Surge Voltage	VRSM		35	V
Average Output Current	IO		3.0	Α
Surge Forward Current	IFSM	50Hz sine wave, 1 cycle	20	Α
Junction Temperature	Tj		-55 to +125	°C
Storage Temperature	Tstg		-55 to +125	°C

Stresses exceeding those listed in the Maximum Ratings table may damage the device. If any of these limits are exceeded, device functionality should not be assumed, damage may occur and reliability may be affected.

Package Dimensions

unit : mm (typ) 7018A-012



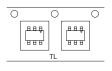
Product & Package Information

• Package : CPH6

• JEITA, JEDEC : SC-74, SOT-26, SOT-457

• Minimum Packing Quantity : 3,000 pcs./reel

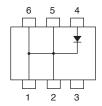
Packing Type: TL



Marking



Electrical Connection



ORDERING INFORMATION

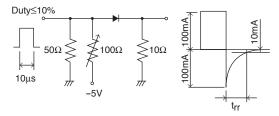
See detailed ordering and shipping information on page 2 of this data sheet.

Electrical Characteristics at Ta=25°C

Parameter	Symbol	Conditions	Ratings			Unit
		Conditions	min	typ	max	Offic
Reverse Voltage	VR	I _R =0.5mA	30			V
Forward Voltage	V _F 1	IF=2.0A		0.435	0.485	V
	V _F 2	I _F =3.0A		0.47	0.52	V
Reverse Current	IR	V _R =15V			42	μΑ
Interterminal Capacitance	С	V _R =10V, f=1MHz		90		pF
Reverse Recovery Time	t _{rr}	IF=IR=100mA, See specified Test Circuit.			20	ns
Thermal Resistance	Rth(j-a)	When mounted on ceramic substrate (900mm ² ×0.8mm)		50		°C/W

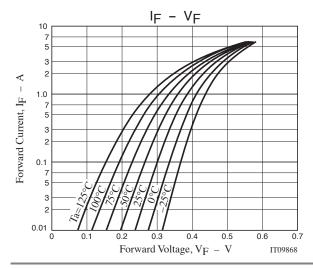
Product parametric performance is indicated in the Electrical Characteristics for the listed test conditions, unless otherwise noted. Product performance may not be indicated by the Electrical Characteristics if operated under different conditions.

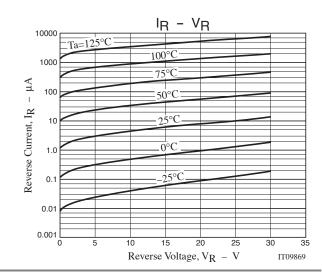
trr Test Cicuit



ORDERING INFORMATION

Device	Package	Shipping	memo	
SB3003CH-TL-E	CPH6	3.000pcs./reel	Pb-Free	
SB3003CH-TL-W	CFH0	3,000pcs./reei	Pb-Free and Halogen Free	





SB3003CH

(1)

(2)

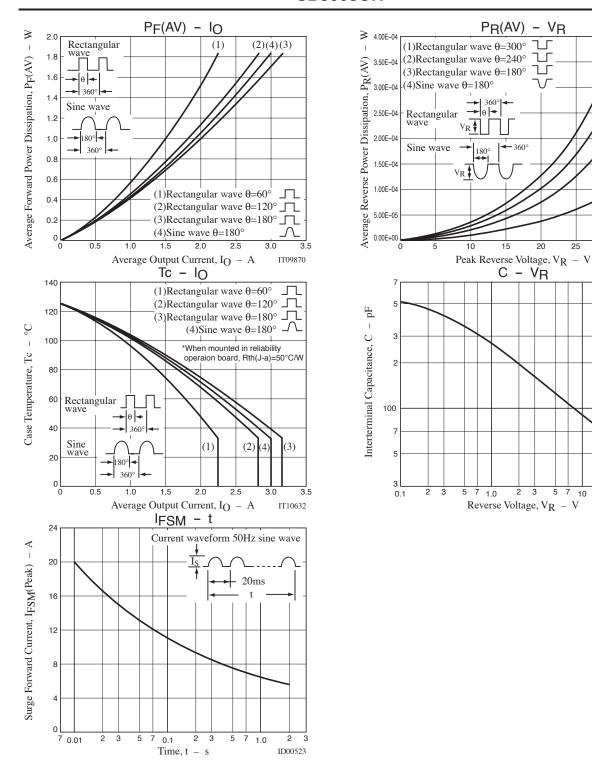
(3)

(4)

IT10631

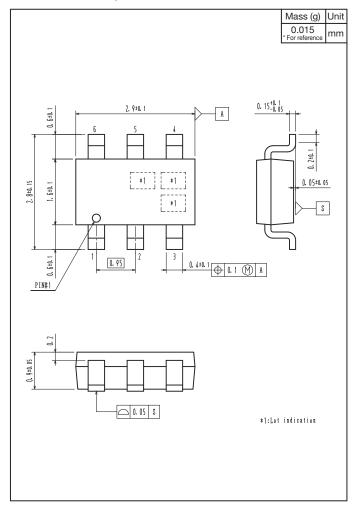
IT09871

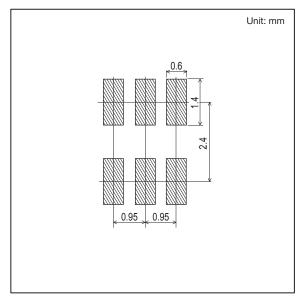
3



Outline Drawing

Land Pattern Example SB3003CH-TL-E, SB3003CH-TL-W





ON Semiconductor and the ON logo are registered trademarks of Semiconductor Components Industries, LLC (SCILLC) or its subsidiaries in the United States and/or other countries. SCILLC owns the rights to a number of patents, trademarks, copyrights, trade secrets, and other intellectual property. A listing of SCILLC's product/patent coverage may be accessed at www.onsemi.com/site/pdf/Patent-Marking.pdf . SCILLC reserves the right to make changes without further notice to any products herein. SCILLC makes no warranty, representation or guarantee regarding the suitability of its products for any particular purpose, nor does SCILLC assume any liability arising out of the application or use of any product or circuit, and specifically disclaims any and all liability, including without limitation special, consequential or incidental damages. "Typical" parameters which may be provided in SCILLC data sheets and/or specifications can and do vary in different applications and actual performance may vary over time. All operating parameters, including "Typicals" must be validated for each customer application by customer's technical experts. SCILLC does not convey any license under its patent rights nor the rights of others. SCILLC products are not designed, intended, or authorized for use as components in systems intended for surgical implant into the body, or other applications intended to support or sustain life, or for any other application in which the failure of the SCILLC product could create a situation where personal injury or death may occur. Should Buyer purchase or use SCILLC products for any such unintended or unauthorized application, Buyer shall indemnify and hold SCILLC and its officers, employees, subsidiaries, affiliates, and distributors harmless against all claims, costs, damages, and expenses, and reasonable attorney fees arising out of, directly or indirectly, any claim of personal injury or death associated with such unintended or unauthorized use, even if such claim alleges that SCILLC was negligent regarding the design or manufacture of the part. SCILLC is an Equal Opportunity/Affirmative Action Employer. This literature is subject to all applicable copyright laws and is not for resale in any manner.

Mouser Electronics

Authorized Distributor

Click to View Pricing, Inventory, Delivery & Lifecycle Information:

ON Semiconductor: SB3003CH-TL-E