

DCC010

Sillicon Epitaxial Planar Type (Series Connection)

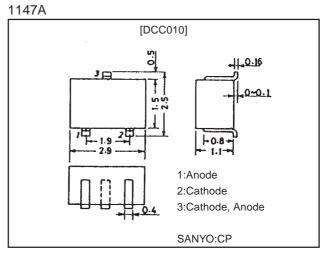
Ultrahigh-Speed Switching Diode

Features

- · Ideally suited for use in hybrid ICs because of very small package.
- · Fast switching speed.
- · Small interterminal capacitance.

Package Dimensions

unit:mm



Specifications

Absolute Maximum Ratings at Ta = 25°C

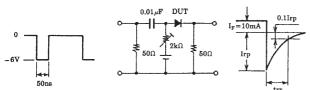
Parameter	Symbol	Conditions	Ratings	Unit
Peak Reverse Voltage	V _{RM}		85	V
Reverse Voltage	V _R		80	V
Peak Forward Current	IFM	Unit Rating	300	mA
			210	mA
Average Rectified Current	IO	Unit Rating	100	mA
			70	mA
Surge Current (1µs)	IFSM	Unit Rating	4	Α
			2.8	А
Power Dissipation	P		200	mW
Junction Temperature	Tj		125	°C
Storage Temperature	Tstg		-55 to +125	°C

Electrical Characteristics at Ta = 25°C

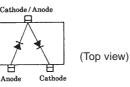
Parameter	Symbol	Conditions	Ratings			Unit
Falanetei			min	typ	max	
Forward Voltage	V _F (1)	IF=1mA		0.60		V
	V _F (2)	I _F =10mA		0.72		V
	V _F (3)	I _F =100mA			1.20	V
Reverse Current	I _R (1)	V _R =30V			0.1	μA
	I _R (2)	V _R =80V			0.5	μA
Interterminal Capacitance	С	V _R =0V, f=1MHz			3.0	pF
Reverse Recovery Time	trr	I _F =10mA, V _R =6V, R _L =50Ω, Irr=0.1Irp			4.0	ns

· Marking:W7

Reverse Recovery Time Test Circuit



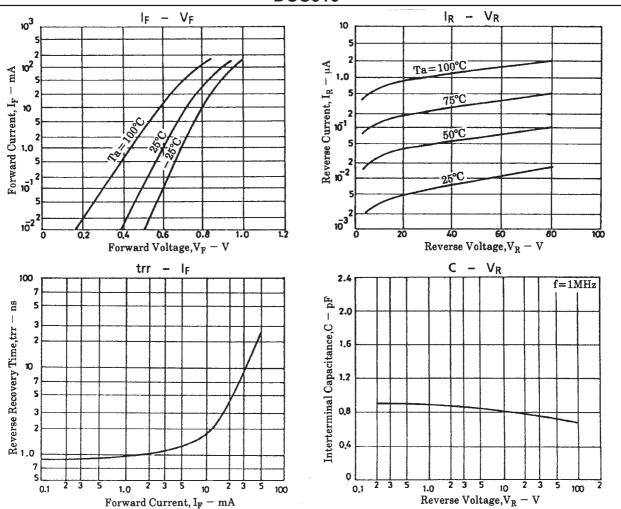
Electrical Connection



SANYO Electric Co., Ltd. Semiconductor Bussiness Headquarters TOKYO OFFICE Tokyo Bldg., 1-10, 1 Chome, Ueno, Taito-ku, TOKYO, 110-8534 JAPAN

33098HA (KT)/32996GI (KOTO)/D2028TA/N148TA, TS No.1896-1/2

DCC010



■ No products described or contained herein are intended for use in surgical implants, life-support systems, aerospace equipment, nuclear power control systems, vehicles, disaster/crime-prevention equipment and the like, the failure of which may directly or indirectly cause injury, death or property loss.

Anyone purchasing any products described or contained herein for an above-mentioned use shall:

- ① Accept full responsibility and indemnify and defend SANYO ELECTRIC CO., LTD., its affiliates, subsidiaries and distributors and all their officers and employees, jointly and severally, against any and all claims and litigation and all damages, cost and expenses associated with such use:
- ② Not impose any responsibility for any fault or negligence which may be cited in any such claim or litigation on SANYO ELECTRIC CO., LTD., its affiliates, subsidiaries and distributors or any of their officers and employees jointly or severally.
- Information (including circuit diagrams and circuit parameters) herein is for example only; it is not guaranteed for volume production. SANYO believes information herein is accurate and reliable, but no guarantees are made or implied regarding its use or any infringements of intellectual property rights or other rights of third parties.

This catalog provides information as of March, 1998. Specifications and information herein are subject to change without notice.

Mouser Electronics

Authorized Distributor

Click to View Pricing, Inventory, Delivery & Lifecycle Information:

ON Semiconductor: DCC010-TB-E