MOS FET

2N7002E

Panasonic

2N7002E

Silicon N-channel MOSFET

For switching circuits
Panasonic parts No. FK360602

■ Features

- Low Drain-source On-state Resistance : RDS(on) typ = 1 Ω (VGS = 4.5 V)
- Halogen-free / RoHS compliant (EU RoHS / UL-94 V-0 / MSL : Level 1 compliant)

■ Marking Symbol : GV

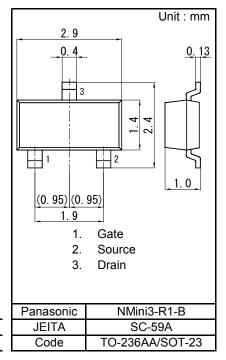
■ Packaging

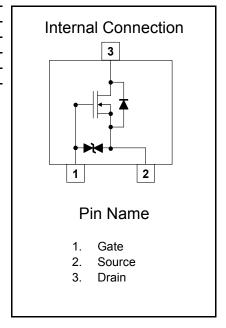
Embossed type (Thermo-compression sealing): 3 000 pcs / reel (standard)

■ Absolute Maximum Ratings Ta = 25 °C

	~		
Parameter	Symbol	Rating	Unit
Drain to Source Voltage	VDS	60	V
Gate to Source Voltage	VGS	±20	V
Drain Current	ID	300	mA
Drain Current (Pulsed) *1	IDp	600	mA
Total Power Dissipation*2	PD	350	mW
Channel Temperature	Tch	150	°C
Storage Temperature Range	Tstg	-55 to +150	°C

Note *1 Pulse test: Ensure that the channel temperature does not exceed 150 $^{\circ}\text{C}$





Established: 2013-04-19 Revised: 2013-10-10

^{*2} Mounted on FR4 board (25.4mm×25.4mm×t0.8mm,Cu area >300mm²)

Panasonic

Established: 2013-04-19

Revised

: 2013-10-10

MOS FET 2N7002E

■ Electrical Characteristics Ta = 25 °C ± 3 °C

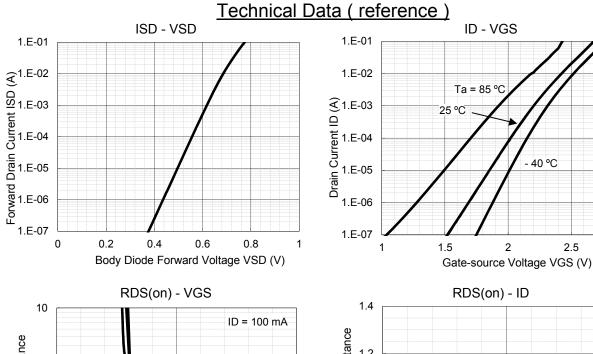
Parameter	Symbol	Conditions	Min	Тур	Max	Unit
Drain-source Breakdown Voltage	VDSS	ID = 250 μA, VGS = 0 V	60			V
Zero Gate Voltage Drain Current	IDSS	VDS = 60 V, VGS = 0 V			1	μΑ
Gate-source Leakage Current	IGSS	VGS = ±20 V, VDS = 0 V			±10	μΑ
Gate-source Threshold Voltage	Vth	ID = 250 μA, VDS = 10 V	1		3	V
Drain-source On-state Resistance	RDS(on)1	ID = 100 mA, VGS = 10 V		8.0	3	Ω
	RDS(on)2	ID = 100 mA, VGS = 4.5 V		1	4	
Input Capacitance	Ciss	VDS = 10 V, VGS = 0 V f = 1 MHz		40		pF
Output Capacitance	Coss			7		
Reverse Transfer Capacitance	Crss	1 - 1 1011 12		4.5		
Total Gate Charge	Qg	VDS = 10 V, VGS = 0 to 4.5 V ID = 200 mA		8.0		nC
Gate to Source Charge	Qgs			0.2		
Gate to Drain Charge	Qgd			0.4		

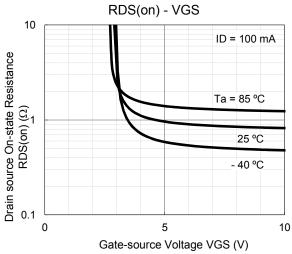
Note: Measuring methods are based on JAPANESE INDUSTRIAL STANDARD JIS C 7030 Measuring methods for transistors.

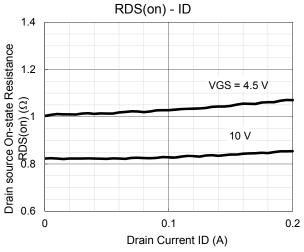
Page 2 of 5

MOS FET 2N7002E

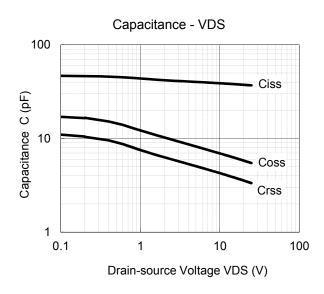
Panasonic

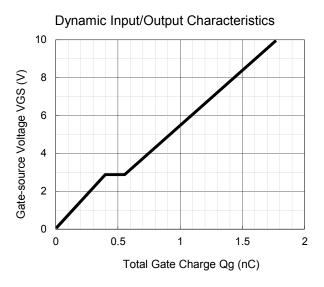






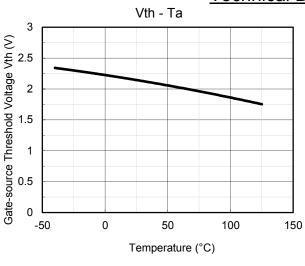
- 40 °C

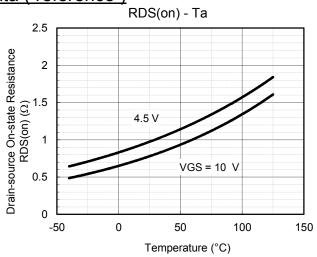




Established: 2013-04-19 Revised







1000

(A)

100

Ta = 25 °C, Glass epoxy board (25.4 x 25.4 x 10.8 mm) coated with copper foil, which has more than 300 mm².

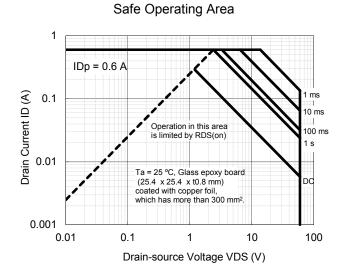
0.1

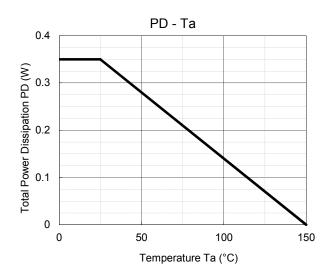
10

Pulse Width tsw (s)

1000

Rth - tsw





Page 4 of 5

Established: 2013-04-19 Revised: 2013-10-10

0.001

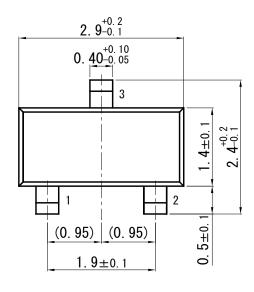
Panasonic

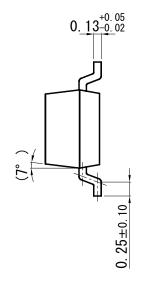
MOS FET

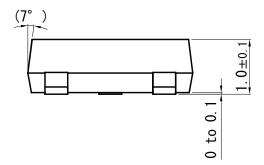
2N7002E

NMini3-R1-B

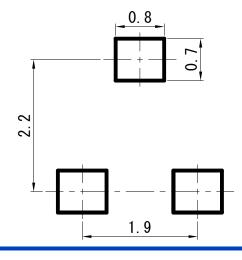
Unit: mm







■ Land Pattern (Reference) (Unit : mm)



Established: 2013-04-19 Revised: 2013-10-10

Request for your special attention and precautions in using the technical information and semiconductors described in this book

- (1) If any of the products or technical information described in this book is to be exported or provided to non-residents, the laws and regulations of the exporting country, especially, those with regard to security export control, must be observed.
- (2) The technical information described in this book is intended only to show the main characteristics and application circuit examples of the products. No license is granted in and to any intellectual property right or other right owned by Panasonic Corporation or any other company. Therefore, no responsibility is assumed by our company as to the infringement upon any such right owned by any other company which may arise as a result of the use of technical information described in this book.
- (3) The products described in this book are intended to be used for general applications (such as office equipment, communications equipment, measuring instruments and household appliances), or for specific applications as expressly stated in this book.

 Consult our sales staff in advance for information on the following applications:
 - Special applications (such as for airplanes, aerospace, automotive equipment, traffic signaling equipment, combustion equipment, life support systems and safety devices) in which exceptional quality and reliability are required, or if the failure or malfunction of the products may directly jeopardize life or harm the human body.
 - It is to be understood that our company shall not be held responsible for any damage incurred as a result of or in connection with your using the products described in this book for any special application, unless our company agrees to your using the products in this book for any special application.
- (4) The products and product specifications described in this book are subject to change without notice for modification and/or improvement. At the final stage of your design, purchasing, or use of the products, therefore, ask for the most up-to-date Product Standards in advance to make sure that the latest specifications satisfy your requirements.
- (5) When designing your equipment, comply with the range of absolute maximum rating and the guaranteed operating conditions (operating power supply voltage and operating environment etc.). Especially, please be careful not to exceed the range of absolute maximum rating on the transient state, such as power-on, power-off and mode-switching. Otherwise, we will not be liable for any defect which may arise later in your equipment.
 - Even when the products are used within the guaranteed values, take into the consideration of incidence of break down and failure mode, possible to occur to semiconductor products. Measures on the systems such as redundant design, arresting the spread of fire or preventing glitch are recommended in order to prevent physical injury, fire, social damages, for example, by using the products.
- (6) Comply with the instructions for use in order to prevent breakdown and characteristics change due to external factors (ESD, EOS, thermal stress and mechanical stress) at the time of handling, mounting or at customer's process. When using products for which damp-proof packing is required, satisfy the conditions, such as shelf life and the elapsed time since first opening the packages.
- (7) This book may be not reprinted or reproduced whether wholly or partially, without the prior written permission of our company.

20100202

Mouser Electronics

Authorized Distributor

Click to View Pricing, Inventory, Delivery & Lifecycle Information:

Panasonic: 2N7002E